

# Tarrant County Juvenile Services Annual Report



2017

## **Table of Contents**

Tarrant County Juvenile Board Members	1
Tarrant County Juvenile Services: Vision, Mission & Core Values	2
Overview of Tarrant County Juvenile Services	
Tarrant County Juvenile Services: Organizational Chart	
Overview Calendar Year 2017	5
Referrals to Tarrant County Juvenile Services	6
Formal Referrals to Tarrant County Juvenile Services	6
Formalized Referral Trends 2013 to 2017	7
Referral Demographic Information	
Risk and Need of Referred Clients	
Profile of Diverted Youth	9
Court Services	
Supervision Average Daily Population	11
Average Caseload by Unit	
Demographics of Youth Placed on Deferred Prosecution Probation (DPP)	
Demographics of Youth Placed on Court Ordered Probation	13
Specialized Probation Services	14
Community Service Restitution (CSR)	15
Victim's Assistance Unit (VAU)	15
Community Programs	16
Lynn W. Ross Juvenile Detention Center	17
Demographics of Admitted Youth	17
Juvenile Justice Alternative Education Program	
Tarrant County Juvenile Services Source of Funds: Fiscal Year 2017	19

## **Tarrant County Juvenile Board Members<sup>1</sup>**

Honorable Elizabeth Beach - Criminal District Court No.1 Honorable Patricia Bennett - 360<sup>th</sup> District Court Honorable Nancy Berger - 322<sup>nd</sup> District Court Honorable Wade Birdwell - 342<sup>nd</sup> District Court Honorable Josh Burgess - 352<sup>nd</sup> District Court Honorable Robb Catalano - Criminal District Court No. 3 Honorable John Chupp - 141<sup>st</sup> District Court Honorable Don Cosby - 67<sup>th</sup> District Court Honorable David Evans - 48<sup>th</sup> District Court Honorable George Gallagher - 396<sup>th</sup> District Court Honorable Ruben Gonzalez, Jr. - 432<sup>nd</sup> District Court Honorable David Hagermann - 297<sup>th</sup> District Court Honorable William Harris - 233<sup>rd</sup> District Court Honorable Jerome Hennigan - 324<sup>th</sup> District Court - Juvenile Board Chairman Honorable Tom Lowe III - 236<sup>th</sup> District Court Honorable Susan McCoy - 153<sup>rd</sup> District Court Honorable Tim Menikos - 323<sup>rd</sup> District Court - Tarrant County Juvenile Judge Honorable Jesus Nevarez, Jr. - 231<sup>st</sup> District Court Honorable Wayne Salvant - Criminal District Court No. 2 Honorable Louis E. Sturns - 213<sup>th</sup> District Court Honorable Mike Thomas - Criminal District Court No. 4 Honorable R.H. Wallace - 96<sup>th</sup> District Court Honorable Mike Wallach - 348<sup>th</sup> District Court Honorable Judith Wells - 325<sup>th</sup> District Court Honorable Mollee Westfall - 371<sup>st</sup> District Court Honorable Glen Whitley - Tarrant County Judge Honorable Melody Wilkinson - 17<sup>th</sup> District Court Honorable Scott Wisch - 372<sup>nd</sup> District Court

<sup>&</sup>lt;sup>1</sup> Juvenile Board members as of December 31, 2017.

## **Tarrant County Juvenile Services: Vision, Mission & Core Values**

### VISION

A safe and healthy quality of life for our communities.

#### MISSION STATEMENT

To operate a justice organization that supports victim rights and community safety while fostering productive, responsible behavior for youth and families.

### CORE VALUES



**PPLICATION OF RESTORATIVE JUSTICE:** We provide fair and responsive treatment for victims of juvenile crime in a manner that affirms victim's experience while addressing offender rehabilitation.

**ERVICE TO THE COURT:** We serve the Court and execute its orders in a partnership involving the youth, family, probation officer, victim, and community.



**ARTNERSHIPS:** We partner with families, communities, and organizations to seek solutions to juvenile crime.

**NDIVIDUAL STRENGTH-FOCUSED APPROACH:** We implement probation strategies which support a youth's successful functioning in the community as well as personal accountability for injury caused; assist youth to recognize their value and identify personal strengths through interventions which build assets and increase capabilities; and help families support their children in overcoming barriers to growth and responsible behavior.



**ESPECT:** We act with sensitivity to racial, ethnic, cultural, familial, and offense diversity; provide services in a professional and ethical manner; and demonstrate appreciation and respect for all employees recognizing that our mission is more important than role.



**XCELLENCE:** We strive for excellence in service delivery by implementing evidence-based practices that are creative, flexible, innovative, technologically refined, and measured.

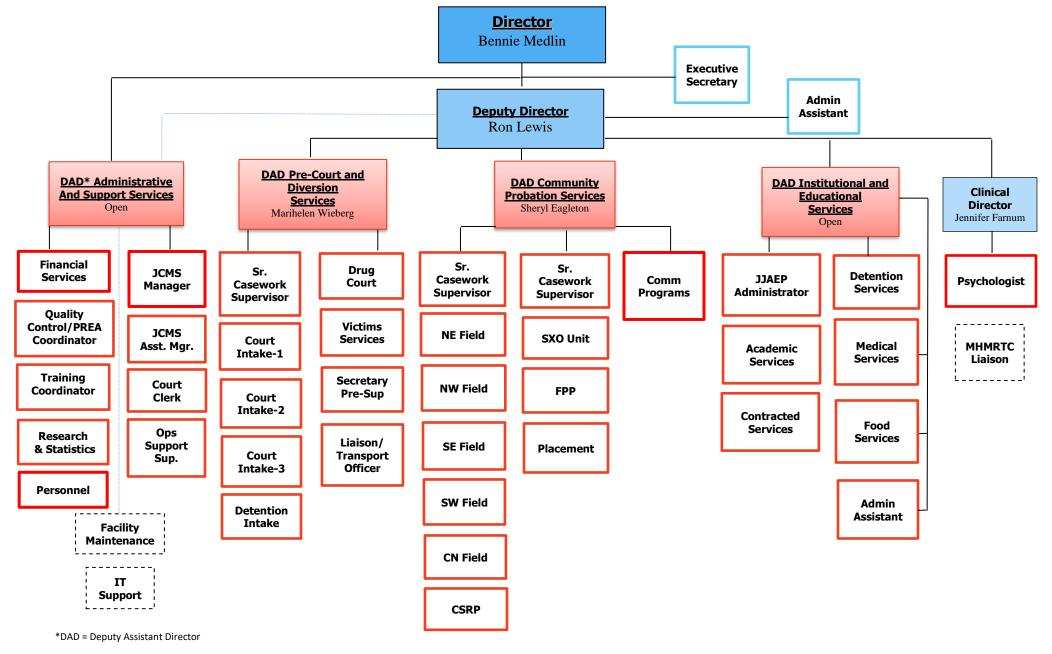
## **Overview of Tarrant County Juvenile Services**

Services are provided to juveniles under the authority of the Tarrant County Juvenile Board, which has designated the 323rd State District Court to serve as the Juvenile Court. The current presiding judge of the Juvenile Court is Judge Tim Menikos. Three associate judges assist Judge Menikos: Judge James Teel, Judge Ellen Smith, and Judge Kim Brown.

By statute, Tarrant County Juvenile Services (TCJS) is the agency designated to receive law enforcement reports of law violations defined either as delinquent conduct or conduct indicating a need for supervision allegedly committed by juveniles (children ages 10 through 16). Delinquent conduct includes Class A & B misdemeanors as well as felony-grade offenses. Conduct indicating a need for supervision includes Class C misdemeanors transferred from a justice or municipal court and include public intoxication, truancy, running away, inhalant abuse, and violation of school disciplinary codes that result in expulsion.

Services performed by TCJS include screening and diversion of cases to community resources, presenting objective reports to the court for use at disposition, executing court-ordered treatment and supervision, administering community corrections programs, securing alternative placement, and administering collection of court-ordered probation fees. TCJS has developed programs and operations with the goal of diverting youth from the juvenile justice system at the earliest appropriate point. The Juvenile Court endorses this belief by striving to identify the least restrictive environment for the care and rehabilitation of children while assuring community safety. To this end, TCJS has developed a range of community and home-based programs as additional options in solving the problem of juvenile crime. TCJS has the ability to offer a diverse continuum of services to youth and families of Tarrant County.

TCJS operates the Juvenile Detention Center, which is a 24-hour secure facility for the temporary detention of juveniles for serious law violations. The goal of the center is to provide supervision, activities, and counseling that will benefit each child during his stay. Services provided include educational, medical, recreational, and life skills training as well as daily written observations of each child for use by the court.



## **Tarrant County Juvenile Services: Organizational Chart**

## **Overview Calendar Year 2017**

Total Number of Formal Referrals	3472
Total Number of Youth Referred	2468
Referral Rate per 1,000 Juvenile Population	16.5
Aged 10-16 (211,007) <sup>2</sup>	
Total Number of Adjudications	775
Percent of Referrals resulting in Adjudication	22.3%
Total Number of Adjudicated Youth	605
Total Number of Referrals w/ Court-Ordered Probation Dispositions	702
Total Number of Youth Placed on Court-Ordered Probation	547
Probation Rate per 100 Adjudications	90.6
Percent of Referrals resulting in Court-Ordered Probation	20.2%
Total Number of Deferred Prosecution Probation Dispositions	530
Total Number of Youth Placed on Deferred Prosecution Probation	486
Percent of Referrals placed on Deferred Prosecution Probation	15.3%
Total Number of Modifications	196
Percent of Referrals resulting in Modification	5.6%
Total Number of Texas Juvenile Justice Department Commitments	56
Total Number of Certifications	17

\_\_\_\_\_

<sup>&</sup>lt;sup>2</sup> Population projection based on 0.5 migration scenario as provided by the Texas State Demographer.

## **Referrals to Tarrant County Juvenile Services**

The Texas Family Code defines referral to juvenile court as "the referral of a child or child's case to the office or official, including intake officer or probation officer, designated by the juvenile board to process children within the juvenile justice system" (p. 199).<sup>3</sup> Juveniles are referred to Tarrant County Juvenile Service (TCJS) for alleged delinquent behavior (including both felony and misdemeanor referrals), violation of probation, or conduct indicating a need for supervision (CINS offense). A juvenile can be referred to TCJS by a law enforcement agency, school, or probation department.

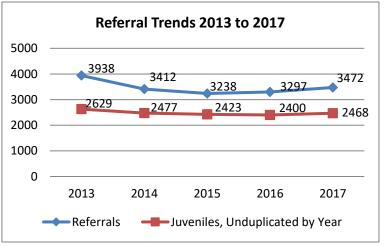
Referral Type	Frequency	Percentage
Formal Referrals		
Formalized	1717	49.5%
Paper Formalized	1755	50.5%
Total Formal Referrals	3472	100.0%
Other Referrals		
Interim/Interstate	135	
Contract Detention	58	
Other Administrative	209	
Paper Referrals Disposed as Paper	374	
Prevention Intervention	255	

## **Formal Referrals to Tarrant County Juvenile Services**

A referral is considered a formal referral when a face-to-face contact occurs between the youth and the probation department. Formal referrals are received in one of two ways, out-of-custody and in-custody. (1) When a youth is referred out-of-custody, the referring agency notifies TCJS of the offense and a letter is sent to the youth's residence requesting that they appear for intake and processing. Once the youth appears for intake the referral becomes formal. (2) A youth who is referred in-custody is physically brought to the Lynn W. Ross Detention Center by a law enforcement agency for processing

and temporary holding/detainment.

The total number of formal referrals has decreased by 11.8% in the last five years (2013-2017). More recently, between 2016 and 2017 there was a 5.3% increase in formal referrals. Although the number of unduplicated juveniles referred to the department has decreased 6.1% in the last five years, there has been a 2.8% increase between 2016 and 2017.



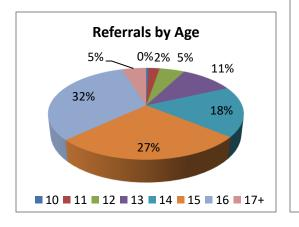
<sup>&</sup>lt;sup>3</sup> Sampson, J. & Tindall, H.L. (2013). Texas Family Code Annotated. New York, NY: Thomson Reuters.

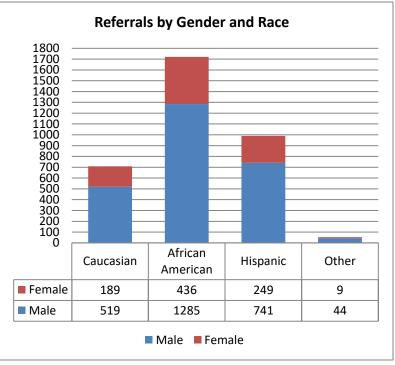
1 01 manz	Formalized Releftal Trends 2015 to 2017							
	2013	2014	2015	2016	2017	1 Year % Change	5 Year % Change	
Felonies	2010	2014	2013	2010	2017	2016-2017	2013-2017	
Violent Referrals								
Homicide	1	4	3	9	5	44.4%(-)	>100.0%(+)	
Attempted Homicide	1	2	0	0	0	-	100.0%(-)	
Sexual Assault, related	112	112	102	122	132	8.2%(+)	17.9%(+)	
Robbery	72	51	90	102	138	35.3%(+)	91.7%(+)	
Aggravated Assault	195	219	193	202	275	36.1%(+)	41.0%(+)	
Other Violent	3	3	2	3	5	66.7%(+)	66.7%(+)	
Total Violent Referrals	384	391	390	438	555	26.7%(+)	44.5%(+)	
Non-Violent Referrals								
Burglary	229	214	187	209	160	23.4%(-)	30.1%(-)	
Theft	64	45	65	62	68	9.7%(+)	6.3%(+)	
Motor Vehicle Theft/UUMV	39	17	42	65	59	9.2%(-)	51.3%(+)	
Drug Offenses	71	52	45	66	66	-	7.0%(-)	
Weapons Violations	40	24	29	40	33	17.5%(-)	17.5%(-)	
Other Felony	111	107	108	157	154	1.9%(-)	38.7%(+)	
Total Non-Violent Referrals	554	459	476	599	540	9.8%(-)	2.5%(-)	
Total Felonies	938	850	866	1037	1095	5.6%(+)	16.7%(+)	
Class A & B Misdemeanors								
Weapons Violations	15	16	13	33	37	12.1%(+)	>100.0%(+)	
Assault	570	600	565	577	646	12.0%(+)	13.3%(+)	
Theft	662	571	603	418	433	3.6%(+)	34.6%(-)	
Drug Offenses	439	401	334	357	327	8.4%(-)	25.5%(-)	
Other Misdemeanor	320	316	271	338	350	3.6%(+)	9.4%(+)	
Contempt of Court	11	7	6	1	7	>100.0%(+)	36.4%(-)	
Total Class A & B Misdemeanors	2017	1911	1792	1724	1800	4.4%(+)	10.8%(-)	
<b>Total Delinquent Conduct Referrals</b>	2955	2761	2658	2761	2895	4.9%(+)	2.0%(-)	
Violation of Probation	818	530	488	454	491	8.1%(+)	40.0%(-)	
CINS Referrals								
Truancy	0	0	0	0	0	-	-	
Runaway	144	109	88	82	86	4.9%(+)	40.3%(-)	
Theft	2	1	0	0	0	-	100.0%(-)	
Disorderly Conduct	0	0	0	0	0	-	-	
Inhalant Abuse	0	0	0	0	0	-	-	
DUI	0	0	0	0	0	-	-	
Liquor Laws	0	0	0	0	0	-	-	
Expulsions	18	8	1	0	0	-	100.0%(-)	
Other	1	3	3	0	0		100.0%(-)	
Total CINS Referrals	165	121	92	82	86	4.9%(+)	47.9%(-)	
Total Referrals	3938	3412	3238	3297	3472	5.3%(+)	11.8%(-)	
Total Juveniles	2629	2477	2423	2400	2468	2.8%(+)	6.1%(-)	

## Formalized Referral Trends 2013 to 2017

## **Referral Demographic Information**

In 2017, 74.6% of juveniles referred were male (n=2589). African American youth accounted for 49.6% of the referrals to the department, followed by Hispanic (28.5%) and Caucasian youth (20.4%). The average age at time of referral was 14.8 years.





## **Risk and Need of Referred Clients**

All clients formally referred to the department receive a risk and need assessment prior to disposition of the referral.<sup>4</sup> The Positive Achievement Change Tool (PACT) is the risk and need assessment utilized by TCJS. This assessment is used to determine the juvenile's risk to reoffend and identify each client's criminogenic needs that are contributing to their delinquent behavior. A little less than half (46.2%) of the youth receiving a PACT in 2017 were identified as low risk to reoffend. Approximately half (50.2%) were identified as low need.

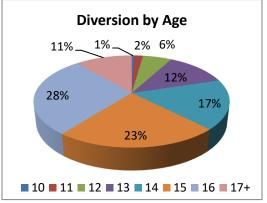
Referrals	bv	Risk	and	Need	Level
iteren als	~,		ana	a	LCVCI

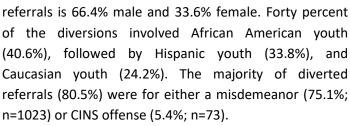
			Risk Level	Risk Level		
		Low	Moderate	High	TOTAL	
Level	Low	1399 (41.3%)	300 (8.9%)	0 (0.0%)	1699 (50.2%)	
ed Le	Moderate	164 (4.9%)	577 (17.1%)	406 (12.0%)	1147 (33.9%)	
Need	High	0 (0.0%)	40 (1.2%)	498 (14.7%)	538 (15.9%)	
	TOTAL	1563 (46.2%)	917 (27.1%)	904 (26.7%)	3384 (100.0%)	

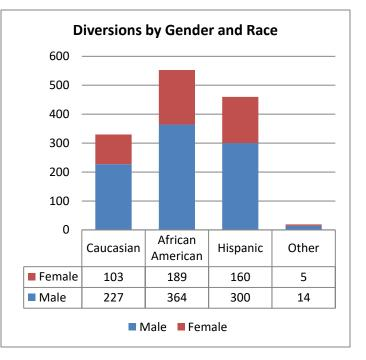
<sup>4</sup> In 2017, there were 88 referrals without an associated PACT.

## **Profile of Diverted Youth**

In 2017, 39.2% (n=1362) of referrals were diverted from the Tarrant County Juvenile Justice System. Diversion is defined as (1) a youth who is formally referred to the department and subsequently disposed of as supervisory caution without having any other pending referrals or supervision, or (2) a youth who is successfully discharged from the Tarrant County Juvenile Drug Court.







**Diversions by Offense Level** 

CINS

#### of diverted Forty percent eerican youth (33.8%), and of diverted eanor (75.1%; 5% 20% 75% 75% Felony Misdemeanor

#### **Diversions by Risk and Need Level**

The gender

distribution

The vast majority (81.7%; n=1090) of diverted youth receiving a PACT were identified as low risk to reoffend and three-quarters (75.0%; n=1000) were identified as low need.<sup>5</sup>

			TOTAL		
		Low	Moderate	High	TOTAL
	Low	968 (72.6%)	32 (2.4%)	0 (0.0%)	1000 (75.0%)
leed.	Moderate	122 (9.1%)	128 (9.6%)	28 (2.1%)	278 (20.8%)
	High	0 (0.0%)	17 (1.3%)	39 (2.9%)	56 (4.2%)
	TOTAL	1090 (81.7%)	177 (13.3%)	67 (5.0%)	1334 (100.0%)

<sup>5</sup> In 2017, there were 28 diverted referrals that did not have an associated PACT.

## **Court Services**

The 323<sup>rd</sup> Family District Court is comprised of four courts that hear Child Welfare and Juvenile Delinquency cases. The most common hearings heard by the Court include detention, adjudication, modification, and disposition hearings. (1) All youth who are detained at the Lynn W. Ross Detention Center are scheduled for a detention hearing the next business day after admission. At this hearing, the judge decides whether to continue detaining the youth or whether the law violation can be safely and effectively resolved if the youth goes home. Youth who continue to be detained receive subsequent detention hearings every ten days and have the opportunity to request additional detention hearings at any time. (2) During the adjudication hearing the Court renders a decision that a delinquent act was or was not committed by the youth as alleged. If the youth is adjudicated delinquent a disposition hearing occurs. (3) At the disposition hearing the Court reviews the social history report and may order probation supervision, placement out of the home, or commitment of the youth to the Texas Juvenile Justice Department (TJJD). (4) Modification hearings are held for youth who have allegedly violated the conditions of their court-ordered probation. Youth who are found to have violated can have their probation term extended or conditions modified as a result of a modification hearing.

In addition to these more common hearings, the Court also hears determinate sentence and certification hearings. Determinate sentence hearings are reserved for more serious felonies and provide the Court with the option of giving the youth a disposition (probation or commitment) that extends beyond their 18<sup>th</sup> birthday. A certification hearing is held as the result of the District Attorney filing a motion to waive jurisdiction of the youth's felony case to criminal court for criminal proceedings. Youth are eligible for certification based on their age at the time of the alleged felony offense and degree of that offense.

Hearing Type	Number of Hearings Convened	Percent of Convened Hearings
Adjudication Hearings	1200	21.1%
Disposition Hearings	682	12.0%
Motion to Modify Hearings	280	4.9%
Detention Hearings	2855	50.3%
Determinate Sentence Hearings	70 (35 Granted)	1.2%
Certifications filed by D.A.	26 (17 Granted)	0.5%
Miscellaneous Hearings	562	9.9%
Total Hearings	5675	100.0%

During 2017, detention hearings accounted for 50.3% of the total hearings heard by the 323<sup>rd</sup> Family District Court. Adjudication (21.1%), disposition (12.0%), and modification (4.9%) hearings accounted for 38.0% of the hearings convened. Of the 70 determinate sentence hearings held, 50.0% (n=35) resulted in the youth receiving a determinate sentence probation or commitment to TJJD. Of the 26 certifications filed by the District Attorney's Office, 65.4% (n=17) resulted in the youth being waived to stand trial as an adult for the alleged offense.

## **Supervision Average Daily Population**

The Tarrant County Juvenile Probation Department (JPD) provides three types of supervision: preadjudication, deferred prosecution (DPP), and court-ordered probation. (1) Pre-adjudication supervision is reserved for youth who are pending a court decision and have been placed in a pre-adjudication program or have been released from detention with conditions of release. These supervisions are assigned to a court intake officer who is responsible for ensuring the youth complies with the conditions of the pre-adjudication supervision. Clients participating in the Drug Court program are also supervised at this level. (2) DPP is front-end, post-arrest, pre-adjudication supervision primarily reserved for juveniles charged with a Class A or B misdemeanor or for a singular, first time felony property offense. DPP supervision is short-term, lasting a maximum of six months, with the option of terminating at three months based on the client's compliance with the conditions of his/her supervision. (3) Juveniles with lengthy or serious referral histories may be placed on court-ordered probation supervision for unlawful behavior for a period not exceeding their 18<sup>th</sup> birthday. Probation supervision allows for public safety and teaches juveniles accountability for delinquent conduct. Probation supervision is implemented in partnership with the families to ensure success and promote long-term positive behavioral change.

Supervision Type	ADP
All Supervisions	1026
Court-Ordered Probation	550
Deferred Prosecution Probation	215
Pre-Adjudication Supervision	261

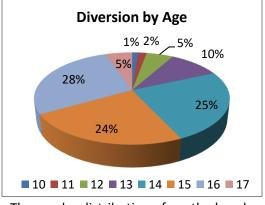
## Average Caseload by Unit

The Tarrant County JPD operates three court intake units, five traditional field probation units, and five specialized caseloads. The annual average caseload by unit is presented below.

Unit	Average Caseload
Court Intake	47.2
Traditional Probation	17.9
Placement	8.6
Family Partnership Program (FPP)-SNDP	15.7
Family Partnership Program (FPP)-Specialized	8.7
Sex Offending & Project SAFeR	15.3
Drug Court	15.6
Drug Court Intake	51.7

## **Demographics of Youth Placed on Deferred Prosecution Probation (DPP)**

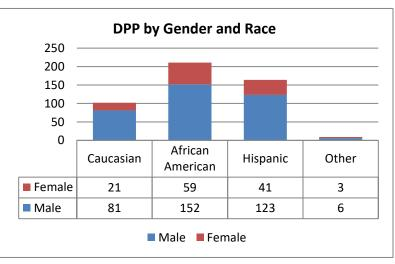
In 2017, 486 youth were placed on deferred prosecution probation (DPP) with the Tarrant County JPD. The majority (60.5%) of youth placed on DPP had been referred for a misdemeanor offense (n=294). The remaining 192 youth had been referred for a felony offense. The most common offense category for a youth on DPP was crime against person (46.1%; n=224), followed by property (31.5%; n=153).



The gender distribution of youth placed on DPP is 25.5% female and 74.5% male. African American youth accounted for 43.4% of youth beginning DPP in 2017,

#### **Offense Type Offense Level** Frequency (%) Violent Against Person 80 (16.5%) 72 (14.8%) Property Drug 16 (3.3%) FELONY Weapon 12 (2.5%) **Public Order** 9 (1.9%) **Against Person** 3 (0.6%) Against Person 141 (29.0%) Property 81 (16.7%) Drug 37 (7.6%) MISDEMEANOR Public Order 29 (6.0%) Weapon 5 (1.0%) Contempt of Court 1 (0.2%)

#### **Offense Category of Juveniles Placed on DPP**



followed by Hispanic (33.7%) and Caucasian youth (21.0%). The average age of youth beginning DPP was 14.6 years.

#### DPP by Risk and Need Level

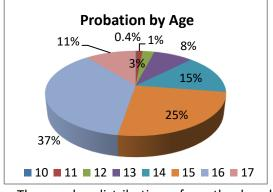
Slightly more than half (53.8%) of youth placed on DPP were identified as low risk to reoffend and 53.6% were identified as low need.<sup>6</sup>

		Risk Level			TOTAL
		Low	Moderate	High	IUIAL
ed rel	Low	229 (47.2%)	31 (6.4%)	0 (0.0%)	260 (53.6%)
eve	Moderate	32 (6.6%)	135 (27.8%)	19 (3.9%)	186 (38.4%)
2 1	High	0 (0.0%)	7 (1.4%)	32 (6.6%)	39 (8.0%)
	TOTAL	261 (53.8%)	173 (35.7%)	51 (10.5%)	485 (100.0%)

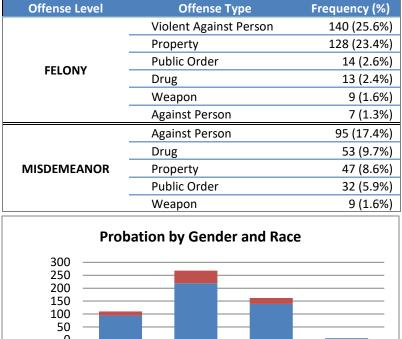
<sup>6</sup> In 2017, one youth beginning DPP did not have an associated PACT.

## **Demographics of Youth Placed on Court Ordered Probation**

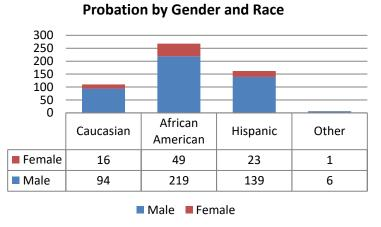
In 2017, 547 youth were placed on courtordered probation with the Tarrant County JPD. The majority (56.9%) of the youth placed on probation were adjudicated delinquent for a felony offense (n=311) and the remaining for a misdemeanor (n=236). The most common offense category for a youth on probation was crime against person (44.2%; n=242), followed by property (32.0%; n=175).



The gender distribution of youth placed on probation is 16.3% female and 83.7% male. African American (49.0%) and



#### **Offense Category of Juveniles Placed on Probation**



Hispanic (29.6%) youth accounted for the majority of youth placed on probation, followed by Caucasian youth (20.1%) and those falling into other racial categories (1.3%). The average age of youth beginning probation in 2017 was 15.1 years.

#### Probation by Risk and Need Level

Nearly 70% of the youth placed on probation were identified as moderate (37.6%; n=204) or high risk to reoffend (32.2%; n=175). Whereas 58.3% of youth placed on probation were identified as having moderate (39.0%; n=212) or high (19.3%; n=105) criminogenic needs.<sup>7</sup>

			τοται		
		Low	Moderate	High	TOTAL
ה ס	Low	151 (27.8%)	75 (13.8%)	0 (0.0%)	226 (41.6%)
leec	Moderate	13 (2.4%)	125 (23.0%)	74 (13.6%)	212 (39.0%)
	High	0 (0.0%)	4 (0.7%)	101 (18.6%)	105 (19.3%)
	TOTAL	164 (30.2%)	204 (37.6%)	175 (32.2%)	543 (100.0%)

<sup>7</sup> In 2017, four youth beginning probation did not have an associated PACT.

## **Specialized Probation Services**

TCJS operates several specialized probation caseload programs.

Juvenile Drug Court targets juvenile offenders referred for drug offenses. The program offers eligible youth a voluntary opportunity to receive substance abuse treatment as an alternative to being placed on formal probation. A wraparound service treatment model is utilized to provide the services that youth and their families need to be successful, such as counseling/therapy, drug treatment, drug education, and family preservation services.

The **Placement Unit** oversees the supervision of all youth placed in residential placement as a condition of their court-ordered probation. Residential placement of youth is utilized when less restrictive efforts to achieve law abiding behaviors have been ineffective.

The **Sex Offending Caseload** provides specialized probation supervision for juveniles adjudicated for sex offenses. Juveniles on this caseload are expected to participate in a 9 to 12 month program of mandatory treatment that includes individual, family, and group therapy. Attendance at treatment sessions is closely monitored by specialized probation officers and a licensed sex offender treatment provider. **Project SAFeR** is a pre-disposition program designed to prevent future problematic sexual behavior for first time juvenile offenders ages 10-12 who are referred for sex offenses. Juveniles on this caseload receive individual and family outpatient therapy to address sexual behavior, boundary setting, sex education, self-regulation, social skills, and how to acknowledge and apologize for inappropriate sexual behavior.

Family Partnership Program (FPP) is a collaborative partnership between Mental Health Mental Retardation of Tarrant County (MHMR) and TCJS to provide intensive, home-based services for juveniles on probation with mental health needs. FPP operates from a team-focused, strength-based platform, employing a team that consists of a juvenile probation officer, a therapist, and family members. The FPP unit has two caseloads: Special Needs Diversionary Program (SNDP) and Specialized. SNDP caseload primarily serves youth who display externalizing disorders (e.g. conduct disorder), while the Specialized caseload primarily serves youth who exhibit internalizing disorders (e.g. depression).

Specialized Unit	Number	Number of	Other	Successful	Unsuccessful
	Served	Completions	Completions	Completions	Completions
Placement	93	60	3	45 (78.9%)	12 (21.1%)
FPP SNDP	167	102	0	82 (80.4%)	20 (19.6%)
FPP Specialized	82	62	5	42 (73.7%)	15 (26.3%)
Sex Offending	156	64	0	51 (79.7%)	13 (20.3%)
Project SAFeR	11	8	0	7 (87.5%)	1 (12.5%)
Drug Court	143	121	0	96 (79.3%)	25 (20.7%)

#### Specialized Services Number Served & Completion Status

## **Community Service Restitution (CSR)**

Community Service Restitution (CSR) is a program in which juveniles perform a period of community

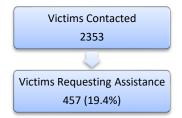
service as a condition of supervision for offenses which result in property loss or personal injury. This program constitutes a strategy to help juveniles assume responsibility for their actions while being responsive to community and victim concerns.

Community Service Statistics				
Total Number of Hours Performed	8408.5			
Number Youth Participating	454			
Successful Completions	272			
Unsuccessful Completions	68			
Other Completions	21			

It also provides a positive experience in community involvement and socialization.

## Victim's Assistance Unit (VAU)

The Victim Assistance Unit (VAU) was established for the purpose of implementing statutory rights accorded to victims of juvenile crime. The VAU is responsible for **victim notification and case management**, the collection of restitution and fees, and mediation. In 2017, VAU staff sent 2353 victim impact statements informing victims of their rights. Of these, 19.4% requested services from the VAU.



In 2017, the VAU collected \$90,681.77 in **restitution and fees**. Restitution can be either court-ordered or voluntary and is used to compensate the victim for injury or loss. Fees are paid by the client to offset the costs of attorney, court,

costs of attorney, court,	Restitution and Fees			
and supervision. Similar to	Restitution/Fee Type	Total Active	New Cases	Amount
fees, court-ordered child	Kestitution/ree Type	Cases 2017	Added 2017	Collected
support is used to offset	Restitution	1122	218	\$62,671.71
the cost of placement for	Fees	3361	606	\$27,080.06
•	Court-Ordered Child Support	3	2	\$930.00
youth who are placed by	TOTAL	4486	826	\$90,681.77

Victim Offender Mediation is a voluntary opportunity for offenders and their victims to have a face-to-



the Court.

face encounter led by a trained mediator. Mediation provides an opportunity for the victim and juvenile offender to resolve conflicts, negotiate reconciliation, and attain offender accountability. By contract with a local service provider, some families who participate in mediation for an event

involving family conflict or violence may also obtain followup counseling through *Breaking the Cycle of Violence Services* offered through TCJS.

#### Breaking the Cycle of Violence

Number Served	19
Successful Completions	10
Unsuccessful Completions	3
Other Completions	2

## **Community Programs**

Program	Number Served	Number of Completions	Other Completions <sup>*</sup>	Successful Completions	Unsuccessful Completions
PREVENTION PROGRAMS					
Arlington ISD Truancy Reduction	405	264	41	219 (98.2%)	4 (1.8%)
DAEP-Insights**	35	35	1	24 (70.6%)	10 (29.4%)
SURVEILLANCE PROGRAMS					
Community Based-Detention (CBD)	44	36	1	23 (65.7%)	12 (34.3%)
Electronic Monitoring (EM)	536	489	0	349 (71.4%)	140 (28.6%)
COMMUNITY PROGRAMS					
Spanish Language Mental Health Services	15	13	0	10 (76.9%)	3 (23.1%)
Cassata (Educational)	19	14	2	10 (83.3%)	2 (16.7%)
DSA	16	2	0	0 (0.0%)	2 (100.0%)
Families in Transition (Family Preservation)	118	92	11	68 (84.0%)	13 (16.0%)
Functional Family Therapy (Family Preservation)	87	59	15	31 (70.5%)	13 (29.5%)
Ground Zero	92	77	13	33 (51.6%)	31 (48.4%)
REACH (Mental Health)	75	60	12	32 (66.7%)	16 (33.3%)
Safe Date	37	37	3	32 (94.1%)	2 (5.9%)
TCAP-Court Transition (Mentorship)	7	7	1	5 (83.3%)	1 (16.7%)
TCAP-Traditional (Mentorship)	216	178	21	104 (66.2%)	53 (33.8%)

\*Youth who are discharged from programs for "other" reasons are not included in the calculation of percent of successful and unsuccessful completions. \*\*DAEP-Insights ended on 8/31/2017.

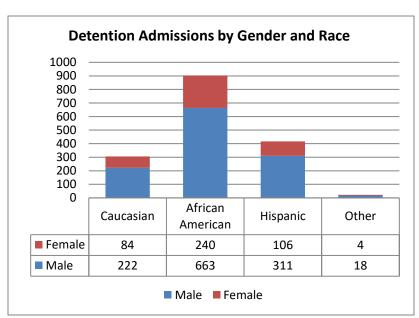
## Lynn W. Ross Juvenile Detention Center

Tarrant County Juvenile Services operates the Lynn W. Ross Juvenile Detention Center, which is a 24hour secure facility for the temporary detention of juveniles who are pending court disposition for

alleged law violations or violation of conditions of probation. The center provides supervision, activities, and individual as well as group counseling that benefit juveniles during their stay. Every juvenile is screened for identification of emotional and mental

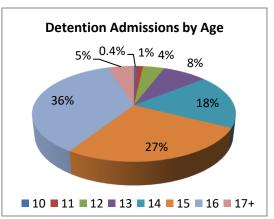
Number of Admissions	1648
Number of Individual Youth Admitted	1137
Child Care Days	24931
Average Daily Population	68.30
Average Length of Stay	13.72

health concerns and receives a basic health care screening through an on-site medical clinic.



## **Demographics of Admitted Youth**

The majority of youth admitted into the detention center were male (73.7%). The average age at detention admission was 15 years. African American youth accounted for 54.8% of youth admitted into detention in 2017, followed by Hispanic (25.3%) and Caucasian youth (18.6%). The most frequent reasons for detaining a youth were that the youth was believed to be a danger to self or others (35.0%) or the youth had been previously found delinquent (29.2%).



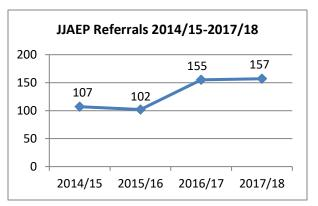
#### **Detention Admissions by Reason Detained**

•	
Detention Reason	Frequency
Dangerous to Self/Others	576 (35.0%)
Previously found Delinquent	481 (29.2%)
Inadequate Supervision	211 (12.8%)
No Parent Guardian	175 (10.6%)
Alleged Delinquent Conduct	125 (7.6%)
Court Order	46 (2.8%)
Likely to Abscond	25 (1.5%)
Pending Transport to TJJD	6 (0.4%)
Pending Transport to Placement	3 (0.2%)

## **Juvenile Justice Alternative Education Program**

The Texas Legislature mandates that juvenile boards in counties with populations greater than 125,000 operate Juvenile Justice Alternative Education Programs (JJAEPs). The JJAEP provides services to youth who were expelled from public schools for serious school-related law violations as well as provides an alternative site for students referred for violations of the Student Code of Conduct while placed in District Alternative Education Programs. JJAEP data is presented for the 2017/2018 school year.

The number of referrals to the JJAEP has increased by 46.7% (n=50) in the last four years. In the most recent school year (2017/18), the majority (65.0%) of referrals to the JJAEP were mandatory. Males represented 83.4% of the referrals to JJAEP. African American (43.3%) and Hispanic (36.9%) youth accounted for the majority of students referred to JJAEP, followed by Caucasian youth (18.5%). The majority of the referrals (59.2%) were for high



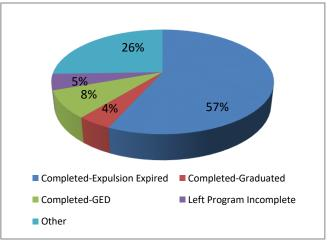
#### JJAEP Referrals: 2017/2018

		Frequency (%)		
Students Referred				
Francisca	Juvenile Court Ordered	15 (9.6%)		
Expulsion - Offense -	Mandatory	102 (65.0%)		
Offense	Discretionary	40 (25.5%)		
Canada	Male	131 (83.4%)		
Gender	Female	26 (16.6%)		
	African American	68 (43.3%)		
	Hispanic	58 (36.9%)		
Ethnicity	Caucasian	29 (18.5%)		
	Asian	2 (1.3%)		
	Other	0 (0.0%)		
	4 <sup>th</sup>	0 (0.0%)		
	5 <sup>th</sup>	2 (1.3%)		
	6 <sup>th</sup>	11 (7.0%)		
	7 <sup>th</sup>	17 (10.8%)		
Grade Level	8 <sup>th</sup>	34 (21.7%)		
Level	9 <sup>th</sup>	41 (26.1%)		
	10 <sup>th</sup>	28 (17.8%)		
	11 <sup>th</sup>	15 (9.6%)		
	12 <sup>th</sup>	9 (5.7%)		
Classified Special Education				
	Fort Worth	68 (43.3%)		
Cabaal	Arlington	29 (18.5%)		
School	Birdville	9 (5.7%)		
District	Castleberry	9 (5.7%)		
	Other	42 (26.8%)		
	Other	42 (20.8%)		

school students (9<sup>th</sup>-12<sup>th</sup> grade). Approximately twelve percent (n=19) of the students referred were classified as special education. Fort Worth ISD generated the most referrals to the JJAEP (43.3%), followed by Arlington ISD (18.5%), Birdville ISD (5.7%), and Castleberry ISD (5.7%).

During the 2017/18 school year, 141 students discharged from the JJAEP. The majority (69.5%, n=98) were discharged after having completing the requirements of their expulsion.

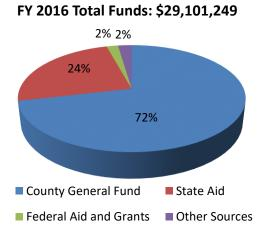




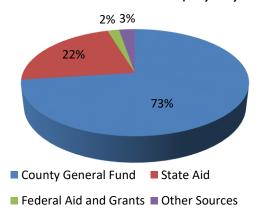
## **Tarrant County Juvenile Services Source of Funds: Fiscal Year 2017**

COUNTY GENERAL FUND	\$21,479,567
General Fund - Administration & Probation	\$14,855,350
<ul> <li>Includes support funding for JJAEP and Grant Match</li> </ul>	
General Fund - Detention	6,579,712
Children's Home Trust	1,989
Probation Fees	26,488
Miscellaneous Donations	8,234
Interest Account	7,794
STATE AID – TEXAS JUVENILE PROBATION COMMISSION	\$6,594,625
State Aid	\$6,060,806
Special Needs Diversionary Program	216,800
Prevention/Intervention	106,314
Attendance Improvement Grant	210,705
FEDERAL AID AND GRANTS	\$585,895
Title IV-E Reimbursements (Through TDPLRS)	\$238,743
National School Lunch Program	156,970
Juvenile Accountability Block Grant – Drug Court	51,076
CJD Governor's Office – Life Skills	79,970
CJD Governor's Office – 1 <sup>st</sup> Offender	59,136
OTHER SOURCES	\$789,047
JJAEP Mandatory Reimbursement - TJJD	\$565,154
JJAEP Discretionary Reimbursement - ISD's	223,893
GRAND TOTAL – FY 2016 SOURCES OF FUNDS	\$29,449,134


## Source of Funds Comparison: FY 2016-FY 2017



## FY 2017 Total Funds: \$29,449,134



**Tarrant County Juvenile Probation Department** 2701 Kimbo Road Fort Worth, TX 76111 Phone: 817-838-4600 http://access.tarrantcounty.com/en/juvenile-services.html



**Credits** Julie Martin Ph.D., Melinda Ward, Derek Bassey, Bennie Medlin, Ron Lewis, Ken Harris, Kim Dixon

Page 20