TARRANT COUNTY COVID-19 RECOVERY REPORT

WEEKLY OVERVIEW

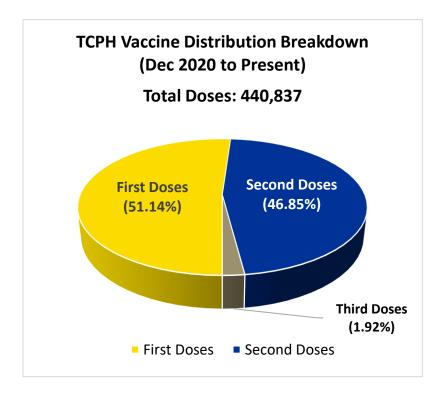
SUMMARY

REPORT DATE	REPORTING PERIOD
12/28/2021	December 20th to December 26th

The Tarrant County COVID-19 Recovery Report provides relevant programmatic data and information on COVID-related programs currently administered by the County including the COVID-19 Vaccination Program and the Tarrant County Emergency Rental Assistance Program (ERAP). Additional programmatic information will be provided as new programs are implemented. Information related to grant funding applications and awards is also provided herein. The Tarrant County COVID-19 Recovery Report is provided to the Commissioners Court and the public every Tuesday.

TARRANT COUNTY PUBLIC HEALTH (TCPH) COVID-19 VACCINATION PROGRAM

Tarrant County's COVID-19 Vaccination Program has transitioned from centralized mass vaccination sites to mobile popup sites as the main distribution mechanism for COVID-19 vaccinations. In the section below, you will find tables and graphs to illustrate Tarrant County vaccination trends; however, please note that some of the data below displays doses directly administered by TCPH and does not reflect the total number of vaccinations administered by contractual and clinical partners. See **Appendix A** for a breakdown of daily vaccination data and a schedule of pop-up sites. Since its inception at the end of December 2020, the County's vaccination efforts have produced the following results:



Dose Type	# of Doses Directly Administered by TCPH			
First Doses	s 225,328			
Second Doses 206,389				
Third Doses 9,120				
Total Doses 440,837				
Total Vaccinations Administered in Tarrant Co. (TCPH, Clinical)				
3,040,015				
Fully Vaccinated Individuals in Tarrant Co.				
1,121,991				

TCPH Vaccination Doses by Week (November 29th to December 26th) **Second Doses Total Doses Per Week** Week **First Doses Third Doses** 246 418 1,091 1,755 Nov 29th to Dec 5th 139 136 843 1,118 Dec 6th to Dec 12th 178 175 769 1,122 Dec 13th to Dec 19th 107 802 976 67 Dec 20th to Dec 26th 4,971 Total Doses (11/29 to 12/26) 670 796 3,505

Figure 1. Table detailing the number of first, second, third, and total COVID-19 vaccine doses administered over the preceding four (4) weeks. Most recent data may not be complete due to a lag in weekly reporting.

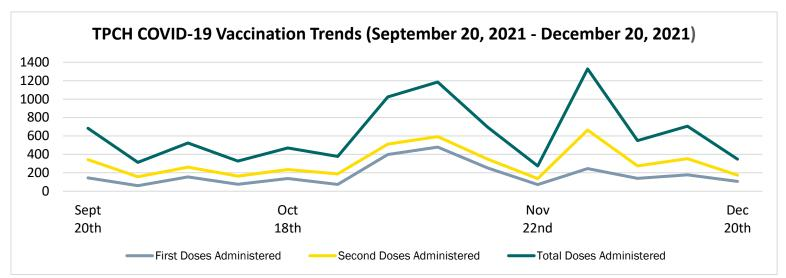


Figure 2. First dose, second dose, and total (first and second) COVID-19 vaccination trends over the preceding three-month period. Most recent data may not be complete due to a lag in reporting.

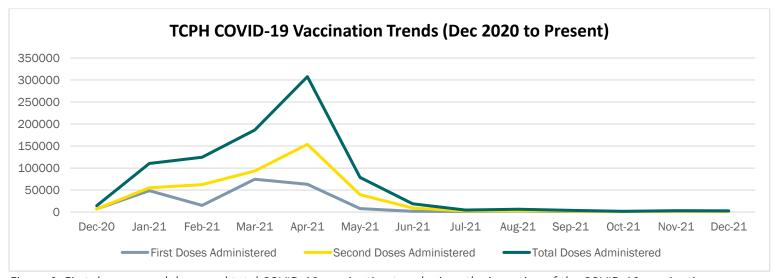


Figure 3. First dose, second dose, and total COVID-19 vaccination trends since the inception of the COVID-19 vaccination program.

Tarrant County Emergency Rental Assistance Program (ERAP)

Data as of 12/27/21

PAYMENT STATUS				
STATUS TOTAL PAYMENT				
Total Paid to Date	939	\$7,609,301.27		
Total Pending Court Approval (12/28/2021)	27	\$88,542.99		
TOTAL	942	\$7,617,565		

*NOTE: Of the 47 households with payments pending court approval, 24 have previously received assistance and 3 are receiving assistance for the first time. Each household is reflected only once in the total.

PAYMENTS BY TYPE				
PAYMENT TYPE	TOTAL AMOUNT			
Rent	\$7,131,902			
Utilities	\$256,359			
TOTAL	\$7,388,262			

APPLICATION STATUS				
STATUS	TOTAL			
Approved/Paid Households	939			
Applications Under Review	170			
Ineligible Applications (see breakdown below)	805			

INELIGIBLE APPLICANTS			
REASON	TOTAL		
Denied Area	274		
Denied Income	73		
TRR Withdrawn	440		
Self-Withdrawn	18		
TOTAL	805		

Countywide ERA Assistance

Data from municipalities as of 11/22/2021 due to holiday leaves of absence.

CEDI (ICE ADEA	Local Program		State TRR P	rogram	TOTAL	
SERVICE AREA	Expended	Households	Expended	Households	Expended	Households
Arlington	\$5,688,000	1,302	\$51,208,846	12,288	\$56,896,846	13,590
Fort Worth	\$19,226,458	1,426	\$81,046,059	19,807	\$100,272,517	21,233
Tarrant County	\$7,617,565	939	\$67,728,414	14,940	\$75,345,979	15,879
TOTAL	\$32,532,023	3667	\$199,983,319	47,035	\$232,515,342	50,702

COUNTY GRANTS UPDATE

The County has applied for and received several federal and state grants to assist in the response to and recovery from the COVID-19 pandemic and its negative effects. See **Appendix B** for a table detailing grant descriptions, respective department, and relevant accounting metrics. Additionally, **Appendix B** (cont.) includes a table detailing the notices of grant funding and applications. The table below provides a broad overview of the information included in the appendices.

CATEGORY	TOTAL	ENCUMBERED OR SPENT
Coronavirus Relief Fund (CRF)	\$219,052,584	\$219,052,584
American Rescue Plan Act (ARPA) – First Tranche	\$204,194,446	\$25,176,213
Funding Awarded from Agencies (Accepted in Court)	\$139,925,965	\$35,051,049
Grants Awarded (Not Yet Accepted in Court)	\$2,439,461	\$27,570,998
Applications Submitted (Not Yet Awarded)	\$7,400,000	-
TOTAL	\$573,012,456	\$306,850,844

INNOVATIVE EMERGENCY MANAGEMENT (IEM) UPDATE

Weekly update from IEM, the consultant conducting the COVID-19 Needs and Resources Assessment.

- Community Surveys Survey links have been distributed and surveys will remain open until 1/14/21
 - o Available in English, Spanish and Vietnamese
 - o Resident Survey
 - o Local Business Survey
 - Nonprofit Survey
- IEM will provide a **Final Report by 1/31/21** and present findings to Court in early February

-- The rest of this page was intentionally left blank--

APPENDIX A

TCPH Pop-Up Vaccination Site Schedule (December 27, 2021 to January 2, 2022) Monday, Tuesday, Wednesday, Thursday, Friday, Saturday, Sunday, Dec 27th Dec 28th Dec 29th Dec 30th Dec 31st Jan 1st Jan 2nd **Hurst Fire HOLIDAY** Station N/A **HOLIDAY HOLIDAY** N/A N/A 10AM to 6PM

The above calendar details the date and time frames for several TCPH pop-up vaccination sites from Monday, December 27, 2021 to Sunday, January 2, 2022. Additional information on open COVID-19 vaccination sites and hours of operation can be found at <u>TarrantCountyStrong.com</u>. Private sites are not shown.

APPENDIX A (CONT.)

TCPH Vaccination Site Doses Administered (December 20th to December 26th) Tuesday, Wednesday, Thursday, Monday, Friday, Saturday, Sunday, Total Site Dec 20th Per Day Dec 21st Dec 22nd Dec 23rd Dec 24th Dec 25th Dec 26th TCPH Main 38 54 36 34 **HOLIDAY HOLIDAY** Closed 162 TCPH SW/Arlington 77 65 61 47 **HOLIDAY HOLIDAY** Closed 250 31 26 22 **HOLIDAY HOLIDAY** Closed 105 **TCPH Northwest** 26 46 **HOLIDAY TCPH Watauga** 51 38 33 **HOLIDAY** Closed 168 TCPH TB/Refugee 1 4 1 4 **HOLIDAY HOLIDAY** Closed 10 8 13 **HOLIDAY HOLIDAY** Closed **TCPH Bagsby-Williams** 13 6 40 Sundance Square (Pop Up) Closed Closed Closed **HOLIDAY HOLIDAY** Closed 0 Closed Hurst Fire Station (Pop Up) 144 Closed Closed **HOLIDAY HOLIDAY** Closed 144 Closed La Gran Plaza (Pop Up) 27 Closed Closed Closed **HOLIDAY HOLIDAY** Closed 27 Arlington Medical Unit (Pop Up) 140 Closed Closed Closed **HOLIDAY HOLIDAY** Closed 140 Isle at Watercrest (Pop Up) Closed 55 Closed Closed **HOLIDAY HOLIDAY** Closed 55 **Total Per Site** 373 407 175 146 0 0 0 1101

The above table provides detailed information regarding the number of COVID-19 vaccines administered at various partnership sites and pop-up sites over the preceding week.

APPENDIX B

Funding Awarded – Grant Awards Received from Agencies (Accepted in Court)					
Grant Description	County Dept	Awarded	Encumbered or Spent	Funds Received	
DHHS/HRSA-RW-AIDS Part A COVID-19 Response	Administrator-HIV	\$272,626	\$272,626	\$268,995	
DHHS/HRSA-RW-AIDS Part C COVID-19 Response	Administrator-HIV	\$137,744	\$113,392	\$106,704	
DHHS/HRSA-RW-AIDS Part D COVID-19 Response	Administrator-HIV	\$37,633	\$34,010	\$32,010	
DSHS – HOWPA**	Administrator-HIV	\$25,000	\$25,000	\$25,000	
DSHS WIC – COVID-19 Funding Allocation**	Public Health	\$43,084	\$42,714	\$42,714	
DSHS-CPS – COVID-19	Public Health	\$559,225	\$498,920	\$479,602	
DSHS-CPS – COVID-19	Public Health	\$3,013,997	\$2,600,345	\$1,864,834	
DSHS/IDCU - COVID-19	Public Health	\$6,254,460	\$2,091,672	\$993,630	
DSHS COVID-19 Vaccination Projects Round 3	Public Health	\$12,349,513	\$1,757,257	\$82,078	
UNTHSC – Knowledge-to-Action COVID-19	Public Health	\$44,000	\$38,484	\$38,484	
CDC National Initiative to Address COVID-19 Health Disparities	Public Health	\$27,241,785	\$6,328,117	\$394,204	
DSHS CDC Co-Ag: Public Health Workforce Funding	Public Health	\$1,500,000	-	-	
DSHS COVID-19 Vaccination Projects Round 4	Public Health	\$14,666,303	\$12,011	-	
CJD-BJA Coronavirus Emergency Supp Funding Program	Budget/Sheriff	\$4,166,506	\$4,166,506	\$4,166,506	
HUD CDBG – CARES	Community Dev.	\$6,430,388	\$704,677	\$112,407	
HUD Emergency Solutions Grant (ESG) – CARES	Community Dev.	\$3,578,786	\$2,845,235	\$1,075,423	
HUD HOPWA – CARES	Community Dev.	\$106,043	\$101,754	\$4,195	
TDHCA CDBG TERAP	Community Dev.	\$1,150,787	\$124,431	\$124,431	
TDHCA Emergency Solutions Grant (ESG) CARES	Community Dev.	\$2,000,000	-	-	
TREASURY – Emergency Rental Assistance 1*	Budget/Admin	\$24,281,300	\$8,607,568	\$24,281,300	
TREASURY – Emergency Rental Assistance 2*	Budget/Admin	\$26,407,662	\$46,567	\$10,563,065	
BJA Coronavirus Emergency Supp Funding Prgm	Budget/Sheriff	\$58,008	\$58,007	\$57,995	
HAVA 2020 CARES Act – (20% Match Required)*	Elections	\$1,764,171	\$1,764,171	\$1,764,171	
Center for Tech and Civic Life*	Elections	\$1,678,523	\$1,667,219	\$1,666,771	
HUD—CARES Act Funding for Section-8*	Housing	\$1,929,099	\$957,671	\$929,650	
HUD—CARES Act Funding for Mainstream Voucher Program*	Housing	\$229,322	\$192,695	\$117,063	
TOTAL		\$139,925,965	\$35,051,049	\$49,191,235	

^{*}Note: Grant funds were received in advance.

^{**}Note: Completed and all funds have been received.

APPENDIX B (cont.)

Grants Awarded Not Yet Accepted in Commissioners Court					
Grant Description	County Dept	Awarded	Encumbered or Spent	Funds Received	
FEMA – COVID 2020 (3/1/20 – 6/3/20)	Budget	\$2,439,461	\$2,439,461	\$2,439,461	
FEMA – COVID 2020 (9/15/20 – 12/31/20)	Budget	-	\$131,536	-	
FEMA – VACCINATION (2/9/21– 12/31/21)	Budget	-	\$25,000,000	-	
TOTAL FUNDS EXPECTED TO BE ACCEPTED		\$2,439,461	\$27,570,998	\$2,439,461	
Applications Submitted – Not Yet Awarded by Agency					
Grant Description	County Dept	Awarded	Encumbered or Spent	Funds Received	
DSHS Advancing Health Literacy	Public Health	\$4,000,000	\$ -	\$ -	
NACCHO COVID-19 Prevention & Mitigation Strategies	Public Health	\$175,000	\$ -	\$ -	
NACCHO Building Local Operational Capacity for COVID-19	Public Health	\$100,000			
CDC Closing the Gap with Social Determinants	Public Health	\$125,000	\$ -	\$ -	
CDC Community Health Workers & Resilient Communities	Public Health	\$3,000,000	\$ -	\$ -	
TOTAL FUNDS REQUESTED		\$7,400,000	\$ -	\$ -	