# TARRANT COUNTY COVID-19 RECOVERY REPORT

**WEEKLY OVERVIEW** 

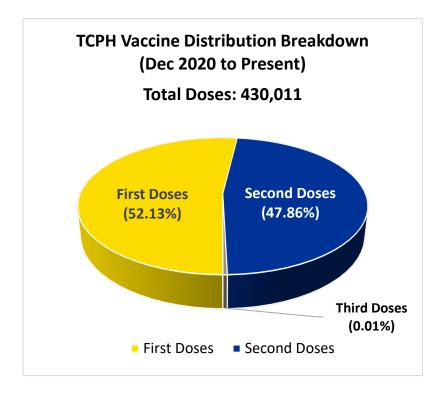
#### **SUMMARY**

REPORT DATE	REPORTING PERIOD
10/19/2021	October 11th to October 17th

The Tarrant County COVID-19 Recovery Report provides relevant programmatic data and information on COVID-related programs currently administered by the County including the COVID-19 Vaccination Program and the Tarrant County Emergency Rental Assistance Program (ERAP). Additional programmatic information will be provided as new programs are implemented. Information related to grant funding applications and awards is also provided herein. The Tarrant County COVID-19 Recovery Report is provided to the Commissioners Court and the public every Tuesday.

#### TARRANT COUNTY PUBLIC HEALTH (TCPH) COVID-19 VACCINATION PROGRAM

Tarrant County's COVID-19 Vaccination Program has transitioned from centralized mass vaccination sites to mobile popup sites as the main distribution mechanism for COVID-19 vaccinations. In the section below, you will find tables and graphs to illustrate Tarrant County vaccination trends; however, please note that some of the data below displays doses directly administered by TCPH and does not reflect the total number of vaccinations administered by contractual and clinical partners. See **Appendix A** for a breakdown of daily vaccination data and a schedule of pop-up sites. Since its inception at the end of December 2020, the County's vaccination efforts have produced the following results:



Dose Type	# of Doses Directly Administered by TCPH			
First Doses	223,235			
Second Doses	204,989			
Third Doses	1,787			
Total Doses	430,011			
Total Vaccinations Administered in Tarrant Co. (TCPH, Clinical)				
2,590,824				
Fully Vaccinated Individuals in Tarrant Co.				
1,043,410				

TCPH Vaccination Doses by Week (Sept 20th to October 17th)					
Week	First Doses	Second Doses	Third Doses	Total Doses Per Week	
Sept 20th to Sept 26th	144	198	179	521	
Sept 27th to Oct 3rd	60	97	235	392	
Oct 4th to Oct 10th	155	107	411	673	
Oct 11th to Oct 17th	75	89	272	436	
Total Doses (9/20 to 10/17)	434	491	1,097	2,022	

Figure 1. Table detailing the number of first, second, and total COVID-19 vaccine doses administered over the preceding four (4) weeks. Most recent data may not be complete due to a lag in weekly reporting.

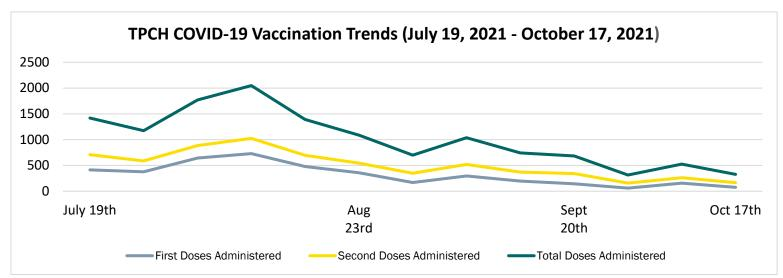


Figure 2. First dose, second dose, and total COVID-19 vaccination trends over the preceding three-month period. Most recent data may not be complete due to a lag in reporting.

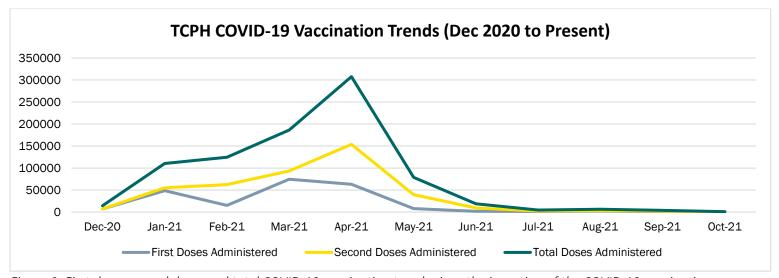


Figure 3. First dose, second dose, and total COVID-19 vaccination trends since the inception of the COVID-19 vaccination program.

#### EMERGENCY RENTAL ASSISTANCE PROGRAM (ERAP)

Programmatic data for the **Tarrant County Emergency Rental Assistance Program (ERAP)** is detailed below. Data as of 10/18/21.

APPLICATION STATUS	TOTAL		
Applications in Progress	1,806		
Applications Under Review	120		
Ineligible Applications (Area & Income)	627		
Paid Households	723		
TOTAL	3,276		
FUNDING STATUS	TOTAL PAYMENTS		
Total Paid to Date	723*	\$5,579,060.05	
Total Pending Court Approval (10/19/2021)	41	\$186,303.37	
Total Pending Review/Follow-up by AO	0	\$0	
TOTAL	764	\$5,765,363.42	

<sup>\*</sup>Number of unique households served

#### **ERAP IN THE CONTEXT OF STATE EFFORTS**

In addition to the efforts of Tarrant County's Emergency Rental Assistance Program (ERAP), the State of Texas, through its program Texas Rent Relief (TRR), has disbursed a significant amount of rental assistance within Tarrant County. Over the life of its program, the State has provided \$93,712,005 in assistance to Tarrant County renters.

It is important to note that the Tarrant County ERAP limits its eligible service area to properties located outside of the jurisdictional boundaries of Arlington and Fort Worth. Within the Tarrant County ERAP service area, the State's TRR program disbursed \$33,636,324 in assistance to renters.

#### **COUNTY GRANTS UPDATE**

The County has applied for and received several federal and state grants to assist in the response to and recovery from the COVID-19 pandemic and its negative effects. See **Appendix B** for a table detailing grant descriptions, respective department, and relevant accounting metrics. Additionally, **Appendix B** (cont.) includes a table detailing the notices of grant funding and applications. The table below provides a broad overview of the information included in the appendices.

CATEGORY	TOTAL	ENCUMBERED OR SPENT
Coronavirus Relief Fund (CRF)	\$219,052,584	\$219,052,584
American Rescue Plan Act (ARPA) – First Tranche	\$204,194,446	\$21,910,776
Funding Awarded from Agencies (Accepted in Court)	\$139,925,965	\$26,910,512
Grants Awarded (Not Yet Accepted in Court)	\$23,963,681	\$23,963,681
Applications Submitted (Not Yet Awarded)	\$21,966,303	-
TOTAL	\$609,102,979	\$291,837,553

#### INNOVATIVE EMERGENCY MANAGEMENT (IEM) UPDATE

Weekly update from IEM, the consultant conducting the COVID-19 Needs and Resources Assessment, detailing activities over the preceding week and stakeholder interview statuses.

- Updated and delivered Interim Report reflecting feedback from County Administration staff.
- IEM has completed all interviews. To date, we've heard the following topics identified as pressing priorities:
  - o Mental Health for the whole community including impacts to minors as a result of COVID-19
  - o Support services (childcare, transportation, food, and housing security) for students and workforce
  - o Workforce Development for current and future workers
- IEM is developing surveys and beginning to schedule roundtables/focus group sessions for phase two of assessment.

#### **Stakeholder Meetings**

- October 1- October 21, 2021
  - o 10/19 Court Briefing IEM team will be in person

#### Completed Interviews with Community Stakeholders

Stakeholder	Agency	Central Time
Wayne Carson	ACH Child and Family Services	August 24, 2021 4:00PM
Mayor Oscar Trevino	North Richland Hills Mayor/Mayors' Council/TRTC	August 25, 2021 2:00PM
Chancellor Eugene Giovannini	Chancellor Tarrant County College	August 26, 2021 9:00AM
Deb McNamara	Interim President CEO Catholic Charities FW	August 27, 2021 1:00PM
Kara Waddell	President and CEO, Child Care Associates	August 27, 2021 11:30AM
Trey Yelverton	City Manager, Arlington	August 27, 2021 8:15AM
Vicki Niedermayer	Helping Restore Ability	August 27, 2021 9:30AM
Tobi Jackson	FWISD School Board President	August 30, 2021 9:00AM
Dr. Marcelo Cavazos	AISD Superintendent	August 30, 2021 3:30PM
Kathryn Jacob	President/CEO Safe Haven of Tarrant County	August 31, 2021 11:00AM
Kathryn Arnold	Pathfinders	August 31, 2021 2:00PM
Michelle Kennedy	Trinity Habitat for Humanity	September 1, 2021 9:00AM
Susan Garnett	CEO, MHMR of Tarrant County	September 1, 2021 Noon
Pete Geren	Sid Richardson Foundation	September 1, 2021 2:00PM
Robert Earley	President and CEO of JPS Health Network	September 3, 2021 11:00AM
Gerrie Whitaker	CEO North Texas Area Community Health Centers	September 3, 2021 9:30AM
Carla Jutson	Meals on Wheels of Tarrant County	September 7, 2021 10:00AM
Daphne Barlow-Stigliano	Boys and Girls Club of Fort Worth	September 7, 2021 2
Barclay Berdan	CEO Texas Health	September 8, 2021 9:00AM
Laura Lester	Encore Daycare	September 10, 2021 8:00AM
Chief Crowson	Arlington Fire Chief	September 10, 2021 9:30AM
Lauren King	Tarrant County Homeless Coalition	September 13, 2021 Noon
Julie Evans	Alliance for Children	September 14, 2021 9:00AM

Charlie Campbell	CFO, Hillwood	September 15, 2021 11:00AM
Julie Hilgart	Women's Center	September 15, 2021 3:00PM
Julie Butner	Tarrant Area Food Bank	September 16, 2021 2:00PM
Mayor Mattie Parker	Fort Worth Mayor	September 20, 2021 3:30PM
Pastor Rodney W. McIntosh	VIP Fort Worth	September 24, 2021 10:00AM
Dione Sims	Unity Unlimited	October 4, 2021 9:30AM
Mike Brown	YMCAFW	October 4, 2021 12:30PM
Carol Klocek	Center for Transforming Lives	October 5, 2021 9:00AM
Jesse Herrera	COACT	October 5, 2021 10:30AM
Leah King	United Way Tarrant county	October 5, 2021 3:30PM
Andre Johnson	Reentry First Stop Center for Tarrant County	October 6, 2021 1:00PM
Karen Wiley	Arts Council FW	October 8, 2021 9:30AM
Judy McDonald	Workforce Solutions	October 11, 2021 1:00PM
Cindy Hames	Junior Achievement of the Chisholm Trail	October 11, 2021 3:00PM
David Cooke	City Manager , Fort Worth	October 12, 2021 9:30AM
Victor Vandergriff	Tarrant Regional Transportation Coalition	October 13,2021 9:00AM
John Robinson	Carter Foundation	October 13, 2021 10:00AM
Adam Johnson	Northside Inter-Community Agency	October 14, 2021 1:30PM

1

-- The rest of this page was intentionally left blank--

#### **APPENDIX A**

Monday, October 18	Tuesday, October 19	Wednesday, October 20	Thursday, October 21	Friday, October 22	Saturday, October 23	Sunday, October 24
Watauga Community Center 8AM to Noon	Hurst Fire Station 10AM to 6PM	Birdville ISD 10AM to 2PM	Westlake Fire Dept 9 AM to 1PM	Sundance Square Pavilion 11AM to 7PM	The Peace Lutheran Church 9AM to 1PM	N/A
La Gran Plaza 10AM to 6PM	Tuscany Apartments 10AM to 2PM	NRH Fire Station Noon to 6PM	Hulen Gardens Apartments 2PM to 5PM	Birdville ISD  3PM to 7PM	St. Andrew's UMC Fall Festival 11AM to 2PM	

The above calendar details the date and time frames for several TCPH pop-up vaccination sites from Monday, October 18th to Sunday, October 24th. Additional information on open COVID-19 vaccination sites and hours of operation can be found at <a href="mailto:TarrantCountyStrong.com">TarrantCountyStrong.com</a>. Private sites are not shown.

#### APPENDIX A (CONT.)

#### TCPH Vaccination Site Doses Administered (October 11th to October 17th) Tuesday, Wednesday, Thursday, Friday, Saturday, Sunday, Monday, Total Site Oct 11th Oct 12th Oct 13th Oct 14th Oct 15th Oct 16th Oct 17th Per Day TCPH Main 21 12 13 17 12 Closed Closed 75 31 15 18 29 Closed Closed 114 TCPH SW/Arlington 21 4 8 3 2 Closed **TCPH Northwest** 4 Closed 21 7 7 5 8 Closed Closed Closed 27 TCPH Watauga TCPH TB/Refugee Closed Closed 1 6 Closed Closed Closed 7 Hurst Fire Station (Pop Up) Closed 22 Closed Closed Closed Closed Closed 22 Closed Sundance Square (Pop Up) Closed Closed Closed 43 Closed Closed 43 1 3 1 7 Bagsby-Williams (Pop Up) Closed Closed Closed 12 La Gran Plaza (Pop Up) 12 Closed Closed Closed Closed Closed Closed 12 Andrew Session Community Center Closed 2 Closed Closed Closed Closed Closed 2 (Pop Up) Watauga Fire Department (Pop Up) 17 Closed Closed Closed Closed Closed Closed 17 Arlington Medical Unit (Pop Up) 35 Closed Closed Closed Closed 35 13 NRH Fire Station 5 (Pop Up) Closed Closed Closed Closed Closed Closed 13 Mount Olive Missionary Baptist Closed Closed Closed 4 Closed Closed Closed 4 Church (Pop Up) Brookside Center (Pop Up) Closed Closed Closed 3 Closed Closed Closed 3 Alsco Uniforms (Pop Up) Closed Closed Closed Closed Closed Closed 0 Westlake Fire Department (Pop Up) Closed Closed Closed 5 Closed Closed Closed 5 Ventura Foods (Pop Up) Closed Closed Closed Closed 4 Closed Closed 4 Canales Furniture (Pop Up) Closed Closed Closed Closed Closed 12 Closed 12 State National Companies (Pop Up) Closed Closed Closed Closed 13 Closed Closed 13 Care2Fight Health & Wellness Fair Closed Closed Closed Closed Closed 3 Closed 3 (Pop Up) St. Jude's Catholic Church (Pop Up) Closed Closed 13 Closed 13 Closed Closed Closed **Great Commission Baptist Church** Closed Closed Closed Closed Closed Closed 14 14 (Pop Up)

The above table provides detailed information regarding the number of COVID-19 vaccines administered at various partnership sites and pop-up sites over the preceding week.

61

61

124

16

14

471

128

67

**Total Per Site** 

### **APPENDIX B**

Funding Awarded – Grant Awards Received from Agencies (Accepted in Court)				
Grant Description	County Dept	Awarded	Encumbered or Spent	Funds Received
DHHS/HRSA-RW-AIDS Part A COVID-19 Response	Administrator-HIV	\$272,626	\$271,811	\$255,978
DHHS/HRSA-RW-AIDS Part C COVID-19 Response	Administrator-HIV	\$137,744	\$107,678	\$75,025
DHHS/HRSA-RW-AIDS Part D COVID-19 Response	Administrator-HIV	\$37,633	\$34,950	\$31,940
DSHS – HOWPA**	Administrator-HIV	\$25,000	\$25,000	\$25,000
DSHS WIC – COVID-19 Funding Allocation**	Public Health	\$43,084	\$42,714	\$42,714
DSHS-CPS – COVID-19	Public Health	\$559,225	\$484,584	\$488,724
DSHS-CPS – COVID-19	Public Health	\$3,013,997	\$2,085,377	\$1,836,952
DSHS/IDCU - COVID-19	Public Health	\$6,254,460	\$1,222,465	\$981,174
DSHS COVID-19 Vaccination Projects Round 3	Public Health	\$12,349,513	\$1,475,795	82077.91
DSHS COVID-19 Vaccination Projects Round 4	Public Health	\$14,666,303	-	-
UNTHSC – Knowledge-to-Action COVID-19	Public Health	\$44,000	\$44,000	2880
CDC National Initiative to Address COVID-19 Health Disparities	Public Health	\$27,241,785	\$3,073,184	89165.39
DSHS CDC Co-Ag: Public Health Workforce Funding	Public Health	\$1,500,000		-
CJD-BJA Coronavirus Emergency Supp Funding Program	Budget/Sheriff	\$4,166,506	\$4,166,506	\$4,166,506
HUD CDBG – CARES	Community Dev.	\$6,430,388	\$480,900	\$112,407
HUD Emergency Solutions Grant (ESG) – CARES	Community Dev.	\$3,578,786	\$2,274,756	\$831,591
HUD HOPWA – CARES	Community Dev.	\$106,043	\$101,754	\$4,195
TDHCA CDBG TERAP	Community Dev.	\$1,150,787	\$124,431	-
TDHCA Emergency Solutions Grant (ESG) CARES	Community Dev.	\$2,000,000	-	-
TREASURY – Emergency Rental Assistance 1*	Budget/Admin	\$24,281,300	\$6,179,039	\$24,281,300
TREASURY – Emergency Rental Assistance 2*	Budget/Admin	\$26,407,662	\$8,377	\$10,563,065
BJA Coronavirus Emergency Supp Funding Prgm	Budget/Sheriff	\$58,008	\$58,007	\$57,995
HAVA 2020 CARES Act – (20% Match Required)*	Elections	\$1,764,171	\$1,764,171	\$1,764,171
Center for Tech and Civic Life*	Elections	\$1,678,523	\$1,612,953	\$1,678,523
HUD—CARES Act Funding for Section-8*	Housing	\$1,929,099	\$1,149,501	\$1,929,099
HUD—CARES Act Funding for Mainstream Voucher Program*	Housing	\$229,322	\$122,558	\$136,702
TOTAL		\$139,925,965	\$26,910,512	\$49,437,185

\*Note: Grant funds were received in advance.

<sup>\*\*</sup>Note: Completed and all funds have been received.

## APPENDIX B (cont.)

Grants Awarded Not Yet Accepted in Commissioners Court					
Grant Description	County Dept	Awarded	Encumbered or Spent	Funds Received	
FEMA – COVID 2020 (3/1/20 – 6/3/20)	Budget	-	-	-	
FEMA – COVID 2020 (9/15/20 – 12/31/20)	Budget	\$131,536	\$131,536	\$1,502	
FEMA – VACCINATION (2/9/21– 12/31/21)	Budget	\$23,832,145	\$23,832,145	\$21,332,145	
TOTAL FUNDS EXPECTED TO BE ACCEPTED		\$23,963,681	\$23,963,681	\$21,333,647	
Applica	tions Submitted – N	ot Yet Awarded by A	gency		
Grant Description	County Dept	Awarded	Encumbered or Spent	Funds Received	
DOLLO A L					
DSHS Advancing Health Literacy	Public Health	\$4,000,000	\$ -	\$ -	
NACCHO COVID-19 Prevention & Mitigation Strategies	Public Health Public Health	\$4,000,000 \$175,000	\$ - \$ -	\$ - \$ -	
NACCHO COVID-19 Prevention & Mitigation Strategies	Public Health	\$175,000	\$ -	\$ -	
NACCHO COVID-19 Prevention & Mitigation Strategies  CDC Closing the Gap with Social Determinants  CDC Community Health Workers & Resilient	Public Health Public Health	\$175,000 \$125,000	\$ -	\$ -	