

Administrator's Office

July 18, 2022 Reporting Period: July 11 – July 17


Summary

The Tarrant County COVID-19 Recovery Report provides information on current and upcoming COVID-related programs administered by the County. Additional information will be provided as new programs are implemented. Information related to grant funding applications and awards is also included. The Tarrant County COVID-19 Recovery Report is provided to the Commissioners Court and the public on Tuesdays. Programs currently administered by the County include:

Calls for Proposals: Community Programs
Small Business Workforce Recovery Grant Program
Emergency Rental Assistance Program
COVID-19 Vaccination Program
COVID-19 Testing Program

Call for Proposals: Community Programs

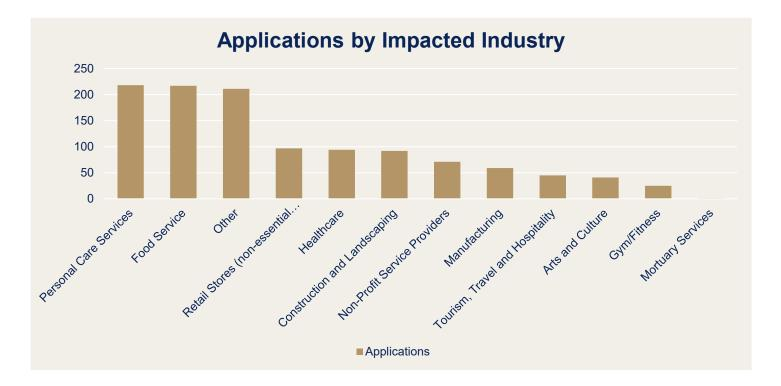
Tarrant County requested proposals for projects from nonprofit, local government, and quasi-governmental agencies that respond to the focus areas and goals guiding the County's response to the COVID-19 pandemic. Proposals were accepted in the following areas: Improve Public Health and Wellness; Revitalize the Economy; and Strengthen the Community. ***Note:** The application window closed on Monday, May 16 at 5:00. 131 applications were received with a total request amount of \$208 million. The county's evaluation committee has begun the proposal review and scoring process and staff plans to present recommendations to Commissioners Court in July.



Tarrant County Small Business Workforce Recovery Grant Program

The Tarrant County Commissioners Court has allocated \$25 million in federal American Rescue Plan Act (ARPA) funding to assist small businesses impacted by the COVID-19 pandemic with workforce recovery, retention, recruitment, training, and development efforts. Impacted for-profit and non-profit small businesses that had 50 or fewer employees during the First Quarter of 2020 can apply for grant amounts up to \$27,500 based on eligibility requirements and the number of employees. Grant applications opened at noon on July 11 and will remain open until 5:00 p.m. on August 31 or until funds are depleted.

Total Applications Received as of 07/17/2022	1,189			
Initial Review	ws Complete			
Number of Initial Reviews	335			
Eligible	133			
Pending SAM.gov UEI Validation	65			
Ineligible	202			
Final Reviews Complete				
Number of Final Reviews	92			
Eligible	40			
Pending SAM.gov UEI Validation	3			
Ineligible	52			



Tarrant County Emergency Rental Assistance Program

Payment Status						
Status	Households	Payments				
Total Paid to Date	1,729	\$17,214,968				
Total Pending Auditor Approval (07/19/2022)	50*	\$395,022				
Total Assistance Disbursed After Approval	1,764	\$17,609,948				
Total Unpaid Obligation 12 months**	1,537	\$10,227,093				
Total Paid + Unpaid Obliga	tion***	\$27,837,041				
	Payme	nts By Type				
Payment Type		Total Amount				
Rent		\$16,743,723				
Utilities		\$471,203				
Total		\$17,214,926				
	Applica	ation Status				
Status Total						
Approved/Paid Households	3	1,724				
Applications Under Review		630				
Ineligible Applications		2,449				
	Ineligibl	e Applicants				
Reason		Total				
Denied Area		1,901				
Denied Income		101				
TRR Withdrawn		388				
Self-Withdrawn		59				
Total		2,449				
Lease Incentive Program						
Status	Households	Payments				
Total Paid to Date	8	\$16,748				
Total Pending Court Approval (07/26/2022)	2	\$4,500				

Countywide Emergency Rental Assistance

Service Area Local Program Expended Households		State TRR Program****		Total		
		Households	Expended	Households	Expended	Households
Arlington*	\$20,393,965	1,937	\$58,286,058	10,466	\$78,680,023	12,403
Fort Worth**	\$41,890,767	6,114	\$91,869,826	16,348	\$133,760,593	22,462
Tarrant County***	\$17,214,968	1,729	\$86,552,348	14,256	\$103,767,316	15,985
Total	\$79,499,700	9,780	\$236,708,232	41,070	\$316,207,932	50,850

*Data from the City of Arlington as of 07/06/2022. **Data from the City of Fort Worth as of 07/11/2022. ***Data from Tarrant County as of 07/18/2022. ****Data from TRR (state) as of 07/18/2022.

Data as of 07/18/2022

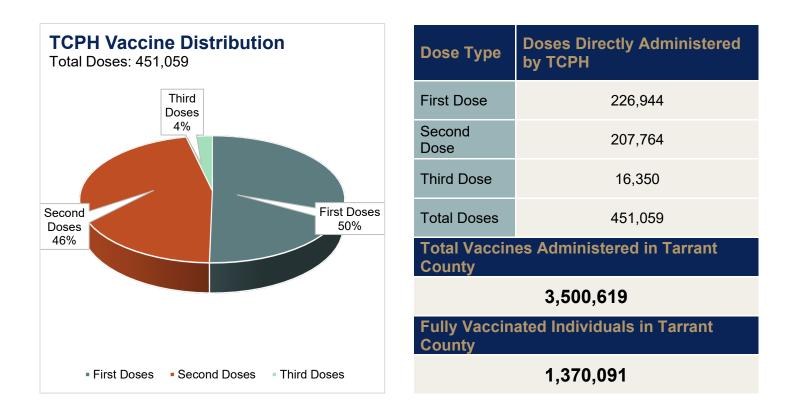
*Note: Of the 50 households with payments pending court approval, 15 have previously received assistance and 35 are receiving assistance for the first time. Each household is reflected only once in the total.

**Note: The unpaid obligation amount assumes 12 months of assistance for households that are currently being served by ERAP.

***Note: As of 4/30/22, the program is no longer accepting new applications to ensure funds remain to satisfy current obligations.

Tarrant County Public Health (TCPH) COVID-19 Vaccination Program

The tables and graphs below illustrate Tarrant County vaccination data beginning December 2020. Some of the data below displays doses directly administered by TCPH and does not reflect the total number of vaccinations administered by contractual and clinical partners. Information about COVID-19 vaccination sites and hours of operation can be found at https://www.tarrantcounty.com/vaccinefinder.



TCPH Vaccine Doses by Week (June 21 to July 17)				
Week	First Doses	Second Doses	Third Doses	Total Weekly Doses
6/21/22 - 6/26/22	79	15	253	347
6/27/22 - 7/03/22	55	18	136	209
07/05/22 - 7/10/22	61	34	238	333
07/11/22 - 7/17/22	60	32	277	369
Total Doses	255	99	904	1,258

COVID-19 Testing Program

Testing is available on Mondays and Thursdays at: Southwest Public Health Center, 6551 Granbury Road, Fort Worth, TX, 76133. For more detailed information, please visit <u>www.tarrantcounty.com/covidtesting</u>.

Tarrant County Grants

The County has applied for and received several federal and state grants to assist in the response to and recovery from the COVID-19 pandemic. See Appendix A for detailed accounts of grants already received. See Appendix B for lists of grants applied for but not yet awarded. The table below provides a broad overview of the financial data included in the appendices.

Category	Total	Encumbered or Spent
Coronavirus Relief Fund (CRF)	\$209,816,857	\$209,816,857
American Rescue Plan Act (ARPA) – First Tranche	\$204,194,446	\$98,111,793
Funding Awarded from Agencies (Accepted in Court)	\$126,071,851	\$56,392,571
Grants Awarded (Not Yet Accepted in Court)	\$2,439,461	\$27,569,496
Applications Submitted (Not Yet Awarded)	\$7,400,000	-
TOTAL	\$549,922,615	\$391,890,716

Other Recovery Updates

Small Business	•The Tarrant County Small Business Workforce Recovery Grant program opened to applications on Monday, July 11 at noon and will run through August 31 at 5:00 p.m. or until all funds are awarded. Staff will provide weekly updates to Commissioners Court.
Childcare	•Staff is working with Child Care Associates to finalize a contract for the \$45 million program for childcare in Tarrant County.
Housing	 Staff continues to meet with various stakeholders to determine best uses of the \$32.5 million allocated for affordable and/or supportive housing in Tarrant County.Staff plans to make a recommendation to Commissioners Court by late July or early August.
Innovative Emergency Management (IEM)	 IEM continues to work with staff on Phase 3 of Tarrant County's ARPA-FRF Program. Current activities include: Support with Final Rule Requirements; Small Business Program; Compliance and Monitoring; and Public-Facing Reporting. IEM is working to finalize the After Action Report for Tarrant County's response to the COVID-19 pandemic. IEM plans to present the report to Commissioners Court in August.

Appendix A: Grants Received

Funding Awarded- Grants Received from Agencies and Accepted by Commissioner's Court					
Grant Description	County Dept	Awarded	Encumbered or Spent	Funds Received	
DHHS/HRSA-RW HIV/AIDS Part A COVID-19 Response**	Administrator- HIV	\$272,626	\$272,626	\$272,626	
DHHS/HRSA-RW HIV/AIDS Part C COVID-19 Response**	Administrator- HIV	\$137,744	\$124,279	\$124,279	
DHHS/HRSA-RW HIV/AIDS Part D COVID-19 Response**	Administrator- HIV	\$37,633	\$36,492	\$36,492	
DSHS - HOWPA**	Administrator- HIV	\$25,000	\$25,000	\$25,000	
DSHS WIC - COVID Funding Allocation**	Public Health	\$43,084	\$42,714	\$42,714	
DSHS-CPS - COVID-19	Public Health	\$559,225	\$541,881	\$489,889	
DSHS-CPS - COVID-19	Public Health	\$3,013,997	\$2,958,436	\$2,711,232	
DSHS-IDCU/COVID-19	Public Health	\$6,254,460	\$2,656,545	\$2,349,940	
DSHS COVID-19 Vaccination Projects Round 3	Public Health	\$12,349,513	\$3,141,163	\$1,499,972	
UNTHSC-Knowledge-to-Action COVID-19***	Public Health	\$44,000	\$38,484	\$38,484	
CDC National Initiative to Address COVID-19 Health Disparities	Public Health	\$27,241,785	\$11,610,512	\$6,192,440	
DSHS CDC Co-Ag: Public Health Workforce Funding	Public Health	\$1,500,000	\$231,190	\$46,592	
DSHS COVID-19 Vaccination Projects Round 4	Public Health	\$14,666,303	\$848,840	\$72,664	
CJD-BJA Coronavirus Emergency Supp Funding Program**	Budget/Sheriff	\$4,166,506	\$4,166,506	\$4,166,506	
HUD CDBG-CARES	Community Dev.	\$6,430,388	\$1,938,138	\$1,024,516	
HUD Emergency Solutions Grant (ESG)-CARES	Community Dev.	\$3,578,786	\$3,268,502	\$2,078,451	
HUD HOPWA-CARES	Community Dev.	\$106,043	\$99,954	\$4,195	
TDHCA CDBG TERAP	Community Dev.	\$1,150,787	\$124,431	\$124,431	
TDHCA Emergency Solution Grant (ESG)-CARES	Community Dev.	\$2,000,000	\$0	\$0	
TREASURY -Emergency Rental Assistance 1*	Budget/Admin	\$9,281,300	\$9,281,300	\$9,281,300	

TREASURY -Emergency Rental Assistance 2*	Budget/Admin	\$26,407,662	\$9,749,771	\$18,485,363
BJA Coronavirus Emergency Supp Funding Pgm **	Budget/Sheriff	\$58,008	\$57,983	\$57,983
HAVA 2020 CARES ACT - (20% Match Required)*	Elections	\$1,764,171	\$1,764,171	\$1,764,171
Center for Tech and Civil Life*	Elections	\$1,678,523	\$1,666,771	\$1,666,771
HUD-Section 8 - Emergency Housing Voucher Program (HAP)	Housing	\$747,276	\$444,827	\$547,330
HUD-CARES Act Funding for Section-8*	Housing	\$929,650	\$907,610	\$929,650
HUD-CARES Act Funding for Mainstream Voucher Program*	Housing	\$229,322	\$192,056	\$117,063
HUD-HCV CARES FUNDS ACT (HAP) Funding for Section-8	Housing	\$980,868	-	\$980,868
HUD-Section 8 - Emergency Housing Voucher Program (Preliminary Fees)	Housing	\$34,000	\$28,760	-
HUD-Section 8 - Emergency Housing Voucher Program (Service Fees)	Housing	\$297,500	\$117,461	-
HUD-Section 8 - Emergency Housing Voucher Program (Administrative Fees)	Housing	\$85,692	\$56,167	\$28,569
Total		\$126,071,851	\$56,392,571	\$55,159,493

*Note: Grant funds were received in advance.

**Note: Completed and all funds have been received.

Appendix B: Grants Not Yet Awarded

Grants Awarded by Agencies, Not Yet Accepted by Commissioners Court					
Grant Description	County Dept	Awarded	Encumbered or Spent	Funds Received	
FEMA – COVID 2020 (3/1/20 – 6/3/20)	Budget	\$2,439,461	\$2,439,461	\$2,439,461	
FEMA – COVID 2020 (9/15/20 – 12/31/20)	Budget	-	\$130,034	-	
FEMA – VACCINATION (2/9/21– 12/31/21)	Budget	-	\$25,000,000	-	
Total Funds Expected to be Ad	ccepted	\$2,439,461	\$27,569,496	\$2,439,461	
Applications Submitted- Not Yet Awarded by Agency					
Grant Description	County Dept	Awarded	Encumbered or Spent	Funds Received	
DSHS Advancing Health Literacy	Public Health	\$4,000,000	-	-	
NACCHO COVID-19 Prevention & Mitigation Strategies	Public Health	\$175,000	-	-	
NACCHO Building Local Operational Capacity for COVID-19	Public Health	\$100,000	-	-	
CDC Closing the Gap with Social Determinants	Public Health	\$125,000	-	-	
CDC Community Health Workers & Resilient Communities	Public Health	\$3,000,000	-	-	
Total Funds Requested		\$7,400,000	-	-	