TARRANT COUNTY COVID-19 RECOVERY REPORT

WEEKLY OVERVIEW

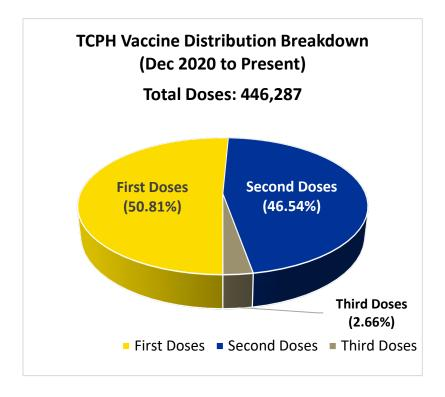
SUMMARY

REPORT DATE	REPORTING PERIOD
04/04/2022	March 28 to April 3

The Tarrant County COVID-19 Recovery Report provides relevant programmatic data and information on COVID-related programs currently administered by the County including the COVID-19 Vaccination Program, COVID-19 Testing Program, and the Tarrant County Emergency Rental Assistance Program (ERAP). Additional programmatic information will be provided as new programs are implemented. Information related to grant funding applications and awards is also provided herein. The Tarrant County COVID-19 Recovery Report is provided to the Commissioners Court and the public every Tuesday.

TARRANT COUNTY PUBLIC HEALTH (TCPH) COVID-19 VACCINATION PROGRAM

In the section below, you will find tables and graphs to illustrate Tarrant County vaccination trends; however, please note that some of the data below displays doses *directly* administered by TCPH and does not reflect the total number of vaccinations administered by contractual and clinical partners. See **Appendices A and B** for a schedule of vaccination sites and a breakdown of daily vaccination data. Since its inception at the end of December 2020, the County's vaccination efforts have produced the following results:



Dose Type	# of Doses Directly Administered by TCPH				
First Doses	226,418				
Second Doses	207,424				
Third Doses	12,445				
Total Doses	al Doses 446,287				
Total Vaccinations Administered in Tarrant Co. (TCPH, Clinical, Vendor, etc.)					

3,405,684

Fully Vaccinated Individuals in Tarrant Co.

1,359,108

TCPH Vaccination Doses by Week (March 7 to April 3)								
Week	First Doses	Second Doses	Third Doses	Total Doses Per Week				
March 7 to March 13	23	49	92	164				
March 14 to March 20	44	40	137	221				
March 21 to March 27	48	37	144	161				
March 28 to April 3	17	13	148	178				
Total Doses (3/7 to 4/3)	132	139	521	792				

Figure 1. Table detailing the number of first, second, third, and total COVID-19 vaccine doses administered over the preceding four (4) weeks. Most recent data may not be complete due to a lag in weekly reporting.

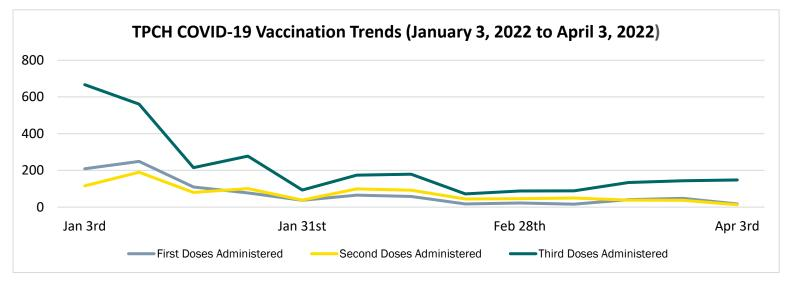


Figure 2. First dose, second dose, and third dose COVID-19 vaccination trends as reported by Tarrant County Public Health (TCPH) operated sites over the preceding three-month period. Most recent data may not be complete due to a lag in reporting.

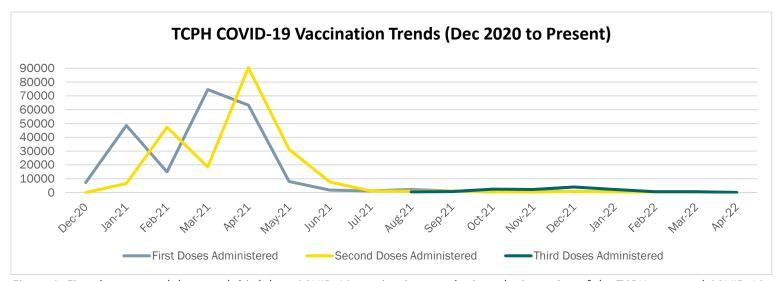


Figure 3. First dose, second dose, and third dose COVID-19 vaccination trends since the inception of the TCPH-operated COVID-19 vaccination program. Most recent data may not be complete due to a lag in reporting.

COVID-19 TESTING PROGRAM

The following section provides information on the county's COVID-19 testing efforts. Hours and locations for TCPH and vendor-operated COVID-19 testing sites are detailed below. Please see **Appendix C** for daily data related to the number of COVID-19 tests administered.

TCPH-Operated Testing Sites

Starting **03/21/2022**, the following TCPH-operated COVID-19 testing site is open on Mondays and Thursdays. For more detailed site-specific information, please visit www.tarrantcounty.com/covidtesting.

Southwest Public Health Center (6551 Granbury Road, Fort Worth, TX 76133)

Vendor-Operated Testing Sites

Starting 03/20/2022, all vendor-operated COVID-19 testing sites are closed.

Tarrant County Emergency Rental Assistance Program (ERAP)

Data as of 04/04/2022

PAYMENT STATUS							
STATUS	HOUSEHOLDS	PAYMENTS					
Total Paid to Date	1,291	\$11,724,615					
Total Pending Court Approval (04/05/2022)	113	\$840,219					
TOTAL ASSISTANCE DISBURSED AFTER APPROVAL	1,362	\$12,564,833					
Total Unpaid Obligation **	1,288	\$17,071,260					
TOTAL PAID + UNPAID OBLIGATION***	\$29,6	36,093					

***NOTE:** Of the **113** households with payments pending court approval, **42** have previously received assistance and **71** are receiving assistance for the first time. Each household is reflected only once in the total

****NOTE:** The unpaid obligation amount assumes eighteen (18) months of assistance for households that are currently being served by ERAP.

*** NOTE: Staff recommends closing the program to new applications on 4/30/22 to ensure funds remain to satisfy current obligations.

PAYMENTS BY TYPE					
PAYMENT TYPE	TOTAL AMOUNT				
Rent	\$11,376,622.94				
Utilities	\$347,991.62				
TOTAL	\$11,724,615				

APPLICATION STATUS						
STATUS	TOTAL					
Approved/Paid Households	1,291					
Applications Under Review	1,620					
Ineligible Applications (see breakdown below)	1,520					

INELIGIBLE APPLICANTS						
REASON	TOTAL					
Denied Area	989					
Denied Income	90					
TRR Withdrawn	405					
Self-Withdrawn	36					
TOTAL	1,520					

Countywide ERA Assistance

Data from Tarrant County as of **04/04/2022**. Data from TRR (state) as of **04/04/2022**. Data from the City of Arlington as of **04/04/2022**. Data from the City of Fort Worth as of **03/22/2022**.

CEDVICE ADEA	Local Pro	ogram	State TRR P	rogram	TOTAL	
SERVICE AREA	Expended	Households	Expended	Households	Expended	Households
Arlington	\$14,800,000	1,675	\$56,529,079	12,300	\$71,329,079	13,975
Fort Worth	\$33,930,833	5,203	\$89,990,415	19,653	\$123,921,248	24,856
Tarrant County	\$11,724,615	1,291	\$78,679,018	15,552	\$90,403,632	16,843
TOTAL	\$60,455,448	8169	\$225,198,511	47,505	\$285,653,959	55,674

COUNTY GRANTS UPDATE

The County has applied for and received several federal and state grants to assist in the response to and recovery from the COVID-19 pandemic and its negative effects. See **Appendix D** for a table detailing grant descriptions, respective department, and relevant accounting metrics. Additionally, **Appendix E** includes a table detailing the notices of grant funding and applications. The table below provides a broad overview of the financial data included in the appendices.

CATEGORY	TOTAL	ENCUMBERED OR SPENT
Coronavirus Relief Fund (CRF)	\$219,052,584	\$219,052,584
American Rescue Plan Act (ARPA) – First Tranche	\$204,194,446	\$66,209,016
Funding Awarded from Agencies (Accepted in Court)	\$141,071,852	\$46,687,302
Grants Awarded (Not Yet Accepted in Court)	\$2,439,461	\$27,569,496
Applications Submitted (Not Yet Awarded)	\$7,400,000	-
TOTAL	\$574,158,343	\$359,518,398

INNOVATIVE EMERGENCY MANAGEMENT (IEM) UPDATE

Staff has begun working with IEM on Phase 3 of Tarrant County's ARPA-FRF Program. Current activities include support with Final Rule requirements and structuring upcoming Calls for Projects, as well as compliance and monitoring.

-- The rest of this page was intentionally left blank--

APPENDIX A -- COVID-19 Vaccination Site Schedule

Monday,	Tuesday,	Wednesday,	Thursday,	Friday,	Saturday,	Sunday,
April 4	April 5	April 6	April 7	April 8	April 9	April 10
N/A	N/A	N/A	Mobile Clinic Vaccination Bus 9 a.m. to 4 p.m.	N/A	RCG Fountain of New Covenant 10 a.m. to 12 p.m. Delta Sigma Theta Health Fair 10 a.m. to 2 p.m.	N/A

The above calendar details the date and time frames for several TCPH pop-up vaccination sites from **Monday, April 4 to Sunday, April 10**. Additional information on open COVID-19 vaccination sites and hours of operation can be found at **TarrantCountyStrong.com**. Private sites are not shown.

TCPH REGULAR SITE SCHEDULE

In addition to the rolling pop-up site schedule, county residents can receive a first, second, or third COVID-19 vaccine dose at any of the following locations operated by TCPH:

- o NOTE: No appointment needed. Sites are closed for lunch from 12 p.m. to 1 p.m.
- ❖ Bagsby-Williams Health Center (3212 Miller Avenue, Fort Worth, 76119)
 - o *Hours:* 8 a.m. to 5 p.m.
- ❖ Main Public Health Immunization Clinic (1101 S. Main Street, Fort Worth, TX 76104)
 - o Hours: 8 a.m. to 6 p.m.
- Northwest Public Health Center (3800 Adam Grubb Road, Lake Worth, TX 76135)
 - o Hours: 8 a.m. to 5 p.m.
- Southeast Public Health Center (536 W Randol Mill, Arlington, TX 76011)
 - o Hours: 9 a.m. to 6 p.m.
- Southwest Public Health Center (6551 Granbury Road, Fort Worth, TX 76133)
 - o Hours: 8 a.m. to 5 p.m.
- ❖ Watauga Public Health Center (6601 Watauga Road, Watauga, TX 76148)
 - o Hours: 8 a.m. to 5 p.m.

TCPH-Operated COVID-19 Vaccination Sites – Daily Doses Administered (March 28, 2022 to April 3, 2022)

Site	Monday, March 28	Tuesday, March 29	Wednesday, March 30	Thursday, March 31	Friday, April 1	Saturday, April 2	Sunday, April 3	Total Per Site
TCPH Main	Closed	6	10	9	17	Closed	Closed	42
TCPH SW/Arlington	Closed	1	14	3	10	Closed	Closed	28
TCPH Northwest	Closed	2	2	7	7	Closed	Closed	18
TCPH Watauga	Closed	5	5	9	Closed	Closed	Closed	19
TCPH TB/Refugee	Closed	Closed	Closed	Closed	Closed	Closed	Closed	0
TCPH Bagsby-Williams	Closed	Closed	Closed	Closed	Closed	Closed	Closed	0
Arlington Medical Unit	4	13	Closed	Closed	Closed	Closed	Closed	17
Sundance Square (Pop Up)	Closed	Closed	Closed	Closed	Closed	Closed	Closed	0
Hurst Fire Station (Pop Up)	Closed	9	Closed	Closed	Closed	Closed	Closed	9
Beth Anderson Elementary (Pop Up)	Closed	8	Closed	Closed	Closed	Closed	Closed	8
City of Richland Hills: The Link Event & Recreation Center (Pop Up)	Closed	Closed	Closed	1	Closed	Closed	Closed	1
City of White Settlement	Closed	Closed	Closed	Closed	22	Closed	Closed	22
Renaissance Park Multi Care Center (Pop Up)	Closed	Closed	Closed	20	Closed	Closed	Closed	20
Vaxmobile: Goodwill (Pop Up)	Closed	Closed	Closed	11	Closed	Closed	Closed	11
Total Per Site	4	44	31	60	56	0	0	195

The above table provides detailed information regarding the number of COVID-19 vaccines administered at various partnership sites and pop-up sites over the preceding week.

TCPH-Operated COVID-19 Testing Sites – Daily Tests Administered (March 28, 2022 to April 1, 2022)

Site	Monday, March 28	Tuesday, March 29	Wednesday, March 30	Thursday, March 31	Friday, April 1	Total Per Site
Arlington	Closed	Closed	Closed	Closed	Closed	0
Bagsby-Williams	Closed	Closed	Closed	Closed	Closed	0
Northwest	Closed	Closed	Closed	Closed	Closed	0
Southwest	Closed	Closed	Closed	7	Closed	7
Watauga	Closed	Closed	Closed	Closed	Closed	0
Total Per Day	0	0	0	7	0	7

The above table details the number of tests that were administered on a daily basis at <u>TCPH-operated</u> COVID-19 testing sites over the preceding week. TCPH testing sites are open with limited availability, please visit <u>Tarrant County's website</u> for site hours.

Grant Description	County Dept	Awarded	Encumbered or Spent	Funds Received
DHHS/HRSA-RW-AIDS Part A COVID-19 Response	Administrator-HIV	\$272,626	\$272,626	\$272,626
DHHS/HRSA-RW-AIDS Part C COVID-19 Response	Administrator-HIV	\$137,744	\$124,279	\$113,392
DHHS/HRSA-RW-AIDS Part D COVID-19 Response	Administrator-HIV	\$37,633	\$36,492	\$34,010
DSHS – HOWPA**	Administrator-HIV	\$25,000	\$25,000	\$25,000
DSHS WIC – COVID-19 Funding Allocation**	Public Health	\$43,084	\$42,714	\$42,714
DSHS-CPS – COVID-19	Public Health	\$559,225	\$531,029	\$480,600
DSHS-CPS – COVID-19	Public Health	\$3,013,997	\$2,911,268	\$2,341,502
DSHS/IDCU - COVID-19	Public Health	\$6,254,460	\$2,411,410	\$2,082,654
DSHS COVID-19 Vaccination Projects Round 3	Public Health	\$12,349,513	\$2,218,929	\$837,416
UNTHSC – Knowledge-to-Action COVID-19	Public Health	\$44,000	\$38,484	\$38,484
CDC National Initiative to Address COVID-19 Health Disparities	Public Health	\$27,241,785	\$9,152,491	\$3,920,085
DSHS CDC Co-Ag: Public Health Workforce Funding	Public Health	\$1,500,000	\$41,565	-
DSHS COVID-19 Vaccination Projects Round 4	Public Health	\$14,666,303	\$346,859	\$763
CJD-BJA Coronavirus Emergency Supp Funding Program	Budget/Sheriff	\$4,166,506	\$4,166,506	\$4,166,506
HUD CDBG – CARES	Community Dev.	\$6,430,388	\$1,731,639	\$594,463
HUD Emergency Solutions Grant (ESG) – CARES	Community Dev.	\$3,578,786	\$3,453,757	\$1,322,627
HUD HOPWA – CARES	Community Dev.	\$106,043	\$99,954	\$4,195
TDHCA CDBG TERAP	Community Dev.	\$1,150,787	\$124,431	\$124,431
TDHCA Emergency Solutions Grant (ESG) CARES	Community Dev.	\$2,000,000	-	-
TREASURY – Emergency Rental Assistance 1*	Budget/Admin	\$24,281,300	\$9,363,174	\$9,281,300
TREASURY – Emergency Rental Assistance 2*	Budget/Admin	\$26,407,662	\$4,336,187	\$10,563,065
BJA Coronavirus Emergency Supp Funding Prgm	Budget/Sheriff	\$58,008	\$58,007	\$57,995
HAVA 2020 CARES Act – (20% Match Required)*	Elections	\$1,764,171	\$1,764,171	\$1,764,171
Center for Tech and Civic Life*	Elections	\$1,678,523	\$1,666,771	\$1,666,771
HUD—CARES Act Funding for Section-8*	Housing	\$929,650	\$929,650	\$929,650
HUD—CARES Act Funding for Mainstream Voucher Program*	Housing	\$229,322	\$192,695	\$117,063
HUD-HCV CARES FUNDS ACT (HAP) Funding for Section-8	-	\$980,868	-	\$980,868

HUD-Section 8 - Emergency Housing Voucher Program (HAP)	Housing	\$747,276	\$444,827	\$547,330
HUD-Section 8 - Emergency Housing Voucher Program (Preliminary Fees)	Housing	\$34,000	\$28,760	-
HUD-Section 8 - Emergency Housing Voucher Program (Service Fees)	Housing	\$297,500	\$117,461	-
HUD-Section 8 - Emergency Housing Voucher Program (Administrative Fees)	Housing	\$85,692	\$56,167	\$28,569
TOTAL		\$141,071,852	\$46,687,302	\$42,338,251

^{*}Note: Grant funds were received in advance.

APPENDIX E -- Grant Update Part Two

Grants Awarded Not Yet Accepted in Commissioners Court							
Grant Description	County Dept	Awarded	Encumbered or Spent	Funds Received			
FEMA – COVID 2020 (3/1/20 – 6/3/20)	Budget	\$2,439,461	\$2,439,461	\$2,439,461			
FEMA – COVID 2020 (9/15/20 – 12/31/20)	Budget	-	\$130,034	-			
FEMA – VACCINATION (2/9/21– 12/31/21)	Budget	-	\$25,000,000	-			
TOTAL FUNDS EXPECTED TO BE ACCEPTED		\$2,439,461	\$27,569,496	\$2,439,461			
Applications Submitted – Not Yet Awarded by Agency							
Grant Description	County Dept	Awarded	Encumbered or Spent	Funds Received			
DSHS Advancing Health Literacy	Public Health	\$4,000,000	-	-			
NACCHO COVID-19 Prevention & Mitigation Strategies	Public Health	\$175,000	-	-			
NACCHO Building Local Operational Capacity for COVID-19	Public Health	\$100,000	-	-			
CDC Closing the Gap with Social Determinants	Public Health	\$125,000	-	-			
CDC Community Health Workers & Resilient Communities	Public Health	\$3,000,000	-	-			
TOTAL FUNDS REQUESTED		\$7,400,000		-			

^{**}Note: Completed and all funds have been received.