# TARRANT COUNTY COVID-19 RECOVERY REPORT

**WEEKLY OVERVIEW** 

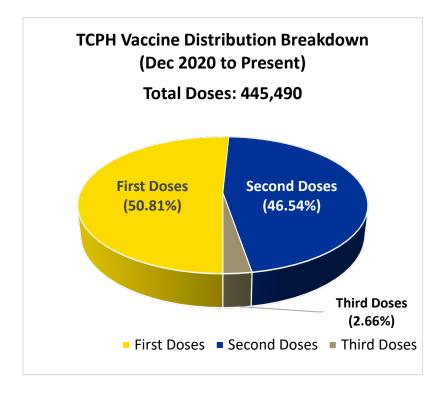
#### **SUMMARY**

REPORT DATE	REPORTING PERIOD
03/07/2022	February 28 to March 6

The Tarrant County COVID-19 Recovery Report provides relevant programmatic data and information on COVID-related programs currently administered by the County including the COVID-19 Vaccination Program, COVID-19 Testing Program, and the Tarrant County Emergency Rental Assistance Program (ERAP). Additional programmatic information will be provided as new programs are implemented. Information related to grant funding applications and awards is also provided herein. The Tarrant County COVID-19 Recovery Report is provided to the Commissioners Court and the public every Tuesday.

## TARRANT COUNTY PUBLIC HEALTH (TCPH) COVID-19 VACCINATION PROGRAM

In the section below, you will find tables and graphs to illustrate Tarrant County vaccination trends; however, please note that some of the data below displays doses *directly* administered by TCPH and does not reflect the total number of vaccinations administered by contractual and clinical partners. See **Appendices A and B** for a schedule of vaccination sites and a breakdown of daily vaccination data. Since its inception at the end of December 2020, the County's vaccination efforts have produced the following results:



Dose Type	# of Doses Directly Administered by TCPH			
First Doses	226,285			
Second Doses	207,285			
Third Doses	11,920			
Total Doses	445,490			
Total Vaccinations Administered in Tarrant Co. (TCPH, Clinical, Vendor, etc.)				

3,274,617

Fully Vaccinated Individuals in Tarrant Co.

1,348,666

TCPH Vaccination Doses by Week (February 7 to March 6)								
Week	First Doses	Second Doses	Third Doses	Total Doses Per Week				
Feb 7 to Feb 13	65	99	174	338				
Feb 14 to Feb 20	58	92	179	329				
Feb 21 to Feb 27	17	44	72	133				
Feb 28 to March 6	22	46	88	156				
Total Doses (2/7 to 3/6)	160	281	513	956				

Figure 1. Table detailing the number of first, second, third, and total COVID-19 vaccine doses administered over the preceding four (4) weeks. Most recent data may not be complete due to a lag in weekly reporting.

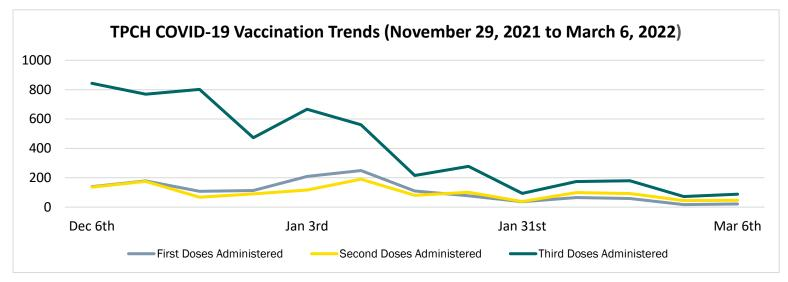


Figure 2. First dose, second dose, and third dose COVID-19 vaccination trends as reported by Tarrant County Public Health (TCPH) operated sites over the preceding three-month period. Most recent data may not be complete due to a lag in reporting.

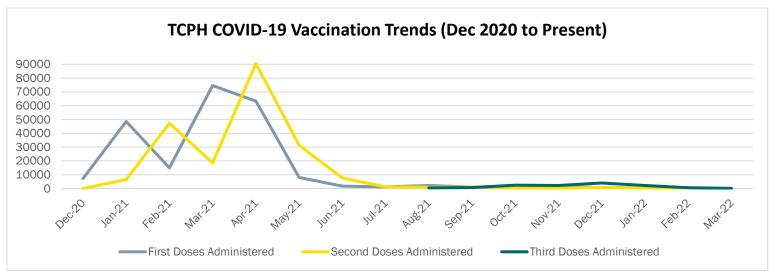


Figure 3. First dose, second dose, and third dose COVID-19 vaccination trends since the inception of the TCPH-operated COVID-19 vaccination program. Most recent data may not be complete due to a lag in reporting.

#### **COVID-19 TESTING PROGRAM**

The following section provides information on the county's COVID-19 testing efforts. Hours and locations for TCPH and vendor-operated COVID-19 testing sites are detailed below. Please see **Appendix C** for daily data related to the number of COVID-19 tests administered.

#### **TCPH-Operated Testing Sites**

The following five (5) TCPH-operated COVID-19 testing sites are open Monday through Friday from 8 a.m. to 4:30 p.m. For more detailed site-specific information, please visit <a href="https://www.tarrantcounty.com/covidtesting">www.tarrantcounty.com/covidtesting</a>.

- ❖ Adult Health Services (2596 E. Arkansas Lane, Arlington, TX 76014)
- Bagsby-Williams Public Health Center (3212 Miller Avenue, Fort Worth, TX 76019)
- Northwest Public Health Center (3800 Adam Grubb Road, Lake Worth, TX 76135)
- Southwest Public Health Center (6551 Granbury Road, Fort Worth, TX 76133)
- ❖ Watauga Public Health Center (6601 Watauga Road, Watauga, TX 76148)

#### **Vendor-Operated Testing Sites**

The following four (4) vendor-operated COVID-19 testing sites are open Monday through Friday from 9 a.m. to 7 p.m. For more detailed site-specific information, please visit <a href="https://www.tarrantcounty.com/covidtesting">www.tarrantcounty.com/covidtesting</a>. Please note that appointments are highly encouraged and those with appointment times will be taken before those who arrive without an appointment. For help with registration or results, please call 877-862-4647. You can make an appointment at <a href="https://www.texas.fulgentgenetics.com/appointment/">www.texas.fulgentgenetics.com/appointment/</a>

- ❖ Ben Thanh Market (1818 E. Pioneer Parkway Ste 100, Arlington, TX 76010)
- Northeast Annex (837 Brown Trail, Bedford, TX 76022)
- Resource Connection Parking Lot D (1500 Circle Drive, Fort Worth, TX 76119)
- Splash Dayz (8905 Clifford Street, White Settlement, TX 76108)

# Tarrant County Emergency Rental Assistance Program (ERAP)

Data as of 03/07/2022

PAYMENT STATUS								
STATUS	HOUSEHOLDS	PAYMENTS						
Total Paid to Date	1201	\$10,635,765						
Total Pending Court Approval (03/08/2022)	59	\$429,205						
TOTAL ASSISTANCE DISBURSED AFTER APPROVAL	1235	\$11,064,970.26						
Total Unpaid Obligation **	1,198	\$15,826,240						
TOTAL PAID + UNPAID OBLIGATION	\$26,893	1,210						

PAYMENTS BY TYPE				
PAYMENT TYPE	TOTAL AMOUNT			
Rent	\$10,308,862			
Utilities	\$326,902			
TOTAL	\$10,635,765			

APPLICATION STATUS						
STATUS	TOTAL					
Approved/Paid Households	1,201					
Applications Under Review	1,521					
Ineligible Applications (see breakdown below)	1,326					

INELIGIBLE APPLICANTS					
REASON	TOTAL				
Denied Area	800				
Denied Income	83				
TRR Withdrawn	414				
Self-Withdrawn	29				
TOTAL	1,326				

#### **Countywide ERA Assistance**

Data from Tarrant County as of 03/07/2022. Data from TRR (state) as of 03/07/2022.

Data from the City of Arlington as of 02/14/2022. Data from the City of Fort Worth as of 02/15/2022.

*NOTE: Of the <b>59</b> households with
payments pending court approval, 25 have
previously received assistance and 34 are
receiving assistance for the first time. Each
household is reflected only once in the
total.

\*\*NOTE: The unpaid obligation amount assumes eighteen (18) months of assistance for households that are currently being served by ERAP.

CEDVICE ADEA	Local Program		State TRR P	rogram	TOTAL	
SERVICE AREA	Expended	Households	Expended	Households	Expended	Households
Arlington	\$9,200,000	1,270	\$56,420,902	12,279	\$65,620,902	13,549
Fort Worth	\$29,662,103	4,649	\$90,073,020	19,653	\$119,735,123	24,302
Tarrant County	\$10,635,765	1,201	\$78,483,283	15,516	\$89,119,048	16,717
TOTAL	\$49,497,868	7120	\$224,977,205	47,448	\$274,475,073	54,568

#### **COUNTY GRANTS UPDATE**

The County has applied for and received several federal and state grants to assist in the response to and recovery from the COVID-19 pandemic and its negative effects. See **Appendix D** for a table detailing grant descriptions, respective department, and relevant accounting metrics. Additionally, **Appendix E** includes a table detailing the notices of grant funding and applications. The table below provides a broad overview of the financial data included in the appendices.

CATEGORY	TOTAL	ENCUMBERED OR SPENT
Coronavirus Relief Fund (CRF)	\$219,052,584	\$219,052,584
American Rescue Plan Act (ARPA) – First Tranche	\$204,194,446	\$66,209,016
Funding Awarded from Agencies (Accepted in Court)	\$139,925,965	\$41,604,646
Grants Awarded (Not Yet Accepted in Court)	\$2,439,461	\$27,570,998
Applications Submitted (Not Yet Awarded)	\$7,400,000	-
TOTAL	\$573,012,456	\$356,831,803

# INNOVATIVE EMERGENCY MANAGEMENT (IEM) UPDATE

Weekly update from IEM, the consultant conducting the COVID-19 Needs and Resources Assessment.

- IEM presented the Final Report at the 2/8 regular session of the Commissioners Court. A copy of the report has been posted to the Tarrant County Recovery Resources Assistance Center (RRAC):
  - Final Report Link

-- The rest of this page was intentionally left blank--

#### APPENDIX A -- COVID-19 Vaccination Site Schedule

TCPH Pop-Up Vaccination Site Schedule (March 7 to March 13)						
Monday, March 7	Tuesday, March 8	Wednesday, March 9	Thursday, March 10	Friday, March 11	Saturday, March 12	Sunday, March 13
N/A	Hurst Fire Station Noon to 6 p.m.	N/A	Mobile Clinic Vaccination Bus 9 a.m. to 4 p.m.	Community Health Outreach and City of Fort Worth  7 a.m. to 11 a.m.  Sundance Square  11 a.m. to 6 p.m.	RCCG Foundation of New Covenant 10 a.m. to 12 p.m.	N/A

The above calendar details the date and time frames for several TCPH pop-up vaccination sites from **Monday, March 7 to Sunday, March 13**. Additional information on open COVID-19 vaccination sites and hours of operation can be found at **TarrantCountyStrong.com**. Private sites are not shown.

#### TCPH REGULAR SITE SCHEDULE

In addition to the rolling pop-up site schedule, county residents can receive a first, second, or third COVID-19 vaccine dose at any of the following locations operated by TCPH:

- o **NOTE:** No appointment needed. Sites are closed for lunch from 12 p.m. to 1 p.m.
- Bagsby-Williams Health Center (3212 Miller Avenue, Fort Worth, 76119)
  - o Hours: 8 a.m. to 5 p.m.
- Main Public Health Immunization Clinic (1101 S. Main Street, Fort Worth, TX 76104)
  - o Hours: 8 a.m. to 6 p.m.
- Northwest Public Health Center (3800 Adam Grubb Road, Lake Worth, TX 76135)
  - o Hours: 8 a.m. to 5 p.m.
- Southeast Public Health Center (536 W Randol Mill, Arlington, TX 76011)
  - o Hours: 9 a.m. to 6 p.m.
- Southwest Public Health Center (6551 Granbury Road, Fort Worth, TX 76133)
  - o Hours: 8 a.m. to 5 p.m.
- ❖ Watauga Public Health Center (6601 Watauga Road, Watauga, TX 76148)
  - o Hours: 8 a.m. to 5 p.m.

# APPENDIX B -- Daily COVID-19 Vaccination Data

# TCPH-Operated COVID-19 Vaccination Sites – Daily Doses Administered (February 28, 2022 to March 6, 2022)

Site	Monday, Feb 28	Tuesday, Mar 1	Wednesday, Mar 2	Thursday, Mar 3	Friday, Mar 4	Saturday, Mar 5	Sunday, Mar 6	Total Per Site
TCPH Main	16	9	6	11	16	Closed	Closed	58
TCPH SW/Arlington	4	5	10	4	11	Closed	Closed	34
TCPH Northwest	1		1	2	1	Closed	Closed	5
TCPH Watauga	5	2	3	4	Closed	Closed	Closed	14
TCPH TB/Refugee	Closed	Closed	Closed	Closed	Closed	Closed	Closed	0
TCPH Bagsby-Williams	8	Closed	1	6	Closed	Closed	Closed	15
Sundance Square (Pop Up)	Closed	Closed	Closed	Closed	7	Closed	Closed	7
Hurst Fire Station (Pop Up)	Closed	4	Closed	Closed	Closed	Closed	Closed	4
Watauga Fire Dept (Pop Up)	Closed	Closed	Closed	Closed	Closed	Closed	Closed	0
JPS Outreach Hep-A + COVID <b>(Pop Up)</b>	Closed	Closed	Closed	Closed	Closed	Closed	Closed	0
Arlington Medical Unit (Pop Up)	5	Closed	Closed	Closed	Closed	Closed	Closed	5
Vaxmobile: Goodwill (Pop Up)	Closed	Closed	Closed	12	Closed	Closed	Closed	12
Total Per Site	39	20	21	39	35	0	0	154

The above table provides detailed information regarding the number of COVID-19 vaccines administered at various partnership sites and pop-up sites over the preceding week.

### APPENDIX C -- COVID-19 Testing Data

TCPH-Operated COVID-19 Testing Sites – Daily Tests Administered (February 28, 2022 to March 6, 2022)

Site	Monday, Feb 28	Tuesday, Mar 1	Wednesday, Mar 2	Thursday, Mar 3	Friday, Mar 4	Total Per Site
Arlington	0	-	0	-	0	0
Bagsby-Williams	0	-	0	-	0	0
Northwest	0	-	0	-	0	0
Southwest	1	-	3	-	9	13
Watauga	3	-	0	-	1	4
Total Per Day	4	0	3	0	10	17

The above table details the number of tests that were administered on a daily basis at <u>TCPH-operated</u> COVID-19 testing sites over the preceding week. Please note that testing operations may have been impacted by ice and snow.

# **Vendor-Operated COVID-19 Testing Sites – Daily Tests Administered (February 28, 2022 to March 6, 2022)**

Site	Monday, Feb 28	Tuesday, Mar 1	Wednesday, Mar 2	Thursday, Mar 3	Friday, Mar 4	Saturday, Mar 5	Sunday, Mar 6	Total Per Site
<b>Arlington</b> – Ben Thanh Plaza	-	-	-	-	-	-	28	28
Bedford – NE Annex	-	-	-	27	-	-	-	27
Ft Worth – Resource Connection	-	-	-	-	-	24	-	24
White Settlement – Splash Dayz	-	-	20	-	-	-	-	20
Total Per Day	0	0	20	27	0	24	28	99

The above table details the number of tests that were administered on a daily basis at <u>vendor-operated</u> COVID-19 testing sites over the preceding week. Please note that testing operations may have been impacted by ice and snow.

# APPENDIX D -- Grant Update Part One

Funding Awarded – Grant Awards Received from Agencies (Accepted in Court)							
Grant Description	County Dept	Awarded	Encumbered or Spent	Funds Received			
DHHS/HRSA-RW-AIDS Part A COVID-19 Response	Administrator-HIV	\$272,626	\$272,626	\$272,626			
DHHS/HRSA-RW-AIDS Part C COVID-19 Response	Administrator-HIV	\$137,744	\$124,279	\$107,392			
DHHS/HRSA-RW-AIDS Part D COVID-19 Response	Administrator-HIV	\$37,633	\$36,492	\$32,010			
DSHS – HOWPA**	Administrator-HIV	\$25,000	\$25,000	\$25,000			
DSHS WIC – COVID-19 Funding Allocation**	Public Health	\$43,084	\$42,714	\$42,714			
DSHS-CPS – COVID-19	Public Health	\$559,225	\$546,391	\$480,600			
DSHS-CPS – COVID-19	Public Health	\$3,013,997	\$2,594,228	\$2,299,250			
DSHS/IDCU - COVID-19	Public Health	\$6,254,460	\$2,468,589	\$1,707,800			
DSHS COVID-19 Vaccination Projects Round 3	Public Health	\$12,349,513	\$2,585,715	\$837,416			
UNTHSC – Knowledge-to-Action COVID-19	Public Health	\$44,000	\$41,220	\$38,484			
CDC National Initiative to Address COVID-19 Health Disparities	Public Health	\$27,241,785	\$10,024,298	\$2,309,373			
DSHS CDC Co-Ag: Public Health Workforce Funding	Public Health	\$1,500,000	\$19,826	-			
DSHS COVID-19 Vaccination Projects Round 4	Public Health	\$14,666,303	\$212,841	\$763			
CJD-BJA Coronavirus Emergency Supp Funding Program	Budget/Sheriff	\$4,166,506	\$4,166,506	\$4,166,506			
HUD CDBG – CARES	Community Dev.	\$6,430,388	\$885,404	\$594,463			
HUD Emergency Solutions Grant (ESG) – CARES	Community Dev.	\$3,578,786	\$2,871,008	\$1,322,627			
HUD HOPWA – CARES	Community Dev.	\$106,043	\$101,754	\$4,195			
TDHCA CDBG TERAP	Community Dev.	\$1,150,787	\$124,431	\$124,431			
TDHCA Emergency Solutions Grant (ESG) CARES	Community Dev.	\$2,000,000	-	-			
TREASURY – Emergency Rental Assistance 1*	Budget/Admin	\$24,281,300	\$9,406,254	\$22,193,373			
TREASURY – Emergency Rental Assistance 2*	Budget/Admin	\$26,407,662	\$2,812,497	\$10,563,065			
BJA Coronavirus Emergency Supp Funding Prgm	Budget/Sheriff	\$58,008	\$58,007	\$57,995			
HAVA 2020 CARES Act – (20% Match Required)*	Elections	\$1,764,171	\$1,764,171	\$1,764,171			
Center for Tech and Civic Life*	Elections	\$1,678,523	\$1,662,115	\$1,666,771			
HUD—CARES Act Funding for Section-8*	Housing	\$1,929,099	\$960,144	\$929,650			
HUD—CARES Act Funding for Mainstream Voucher Program*	Housing	\$229,322	\$192,695	\$117,063			
TOTAL		\$139,925,965	\$43,999,206	\$51,657,740			

\*Note: Grant funds were received in advance.

<sup>\*\*</sup>Note: Completed and all funds have been received.

# APPENDIX E -- Grant Update Part Two

Grants Awarded Not Yet Accepted in Commissioners Court								
Grant Description	County Dept	Awarded	Encumbered or Spent	Funds Received				
FEMA – COVID 2020 (3/1/20 – 6/3/20)	Budget	\$2,439,461	\$2,439,461	\$2,439,461				
FEMA – COVID 2020 (9/15/20 – 12/31/20)	Budget	-	\$131,536	-				
FEMA – VACCINATION (2/9/21– 12/31/21)	Budget	-	\$25,000,000	-				
TOTAL FUNDS EXPECTED TO BE ACCEPTED	\$2,439,461	\$27,570,998	\$2,439,461					
Applications Submitted – Not Yet Awarded by Agency								
Grant Description	County Dept	Awarded	Encumbered or Spent	Funds Received				
DSHS Advancing Health Literacy	Public Health	\$4,000,000	-	-				
NACCHO COVID-19 Prevention & Mitigation Strategies	Public Health	\$175,000	-	-				
NACCHO Building Local Operational Capacity for COVID-19	Public Health	\$100,000	-	-				
CDC Closing the Gap with Social Determinants	Public Health	\$125,000	-	-				
CDC Community Health Workers & Resilient Communities	Public Health	\$3,000,000	-	-				
TOTAL FUNDS REQUESTED	\$7,400,000	-	-					