TARRANT COUNTY COVID-19 RECOVERY REPORT

WEEKLY OVERVIEW

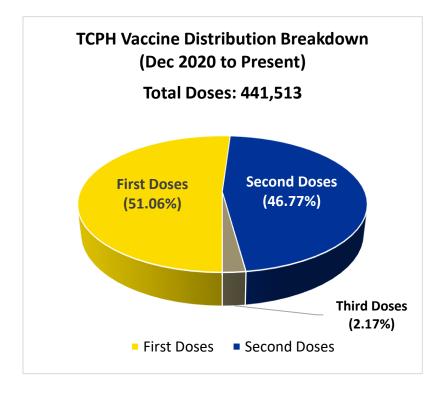
SUMMARY

REPORT DATE	REPORTING PERIOD
01/04/2022	December 27th to January 2nd

The Tarrant County COVID-19 Recovery Report provides relevant programmatic data and information on COVID-related programs currently administered by the County including the COVID-19 Vaccination Program and the Tarrant County Emergency Rental Assistance Program (ERAP). Additional programmatic information will be provided as new programs are implemented. Information related to grant funding applications and awards is also provided herein. The Tarrant County COVID-19 Recovery Report is provided to the Commissioners Court and the public every Tuesday.

TARRANT COUNTY PUBLIC HEALTH (TCPH) COVID-19 VACCINATION PROGRAM

Tarrant County's COVID-19 Vaccination Program has transitioned from centralized mass vaccination sites to mobile popup sites as the main distribution mechanism for COVID-19 vaccinations. In the section below, you will find tables and graphs to illustrate Tarrant County vaccination trends; however, please note that some of the data below displays doses directly administered by TCPH and does not reflect the total number of vaccinations administered by contractual and clinical partners. See **Appendix A** for a breakdown of daily vaccination data and a schedule of pop-up sites. Since its inception at the end of December 2020, the County's vaccination efforts have produced the following results:



Dose Type	# of Doses Directly Administered by TCPH				
First Doses	225,441				
Second Doses 206,479					
Third Doses	9,593				
Total Doses 441,513					
Total Vaccinations Administered in Tarrant Co. (TCPH, Clinical)					
3,105,651					
Fully Vaccinated Individuals in Tarrant Co.					
1,137,776					

TCPH Vaccination Doses by Week (December 6th to January 2nd)									
Week	First Doses	Second Doses	Third Doses	Total Doses Per Week					
Dec 6th to Dec 12th	139	136	843	1,118					
Dec 13th to Dec 19th	178	175	769	1,122					
Dec 20th to Dec 26th	107	67	802	976					
Dec 27th to Jan 2nd	113	90	473	676					
Total Doses (12/6 to 1/2)	537	468	2,887	3,892					

Figure 1. Table detailing the number of first, second, third, and total COVID-19 vaccine doses administered over the preceding four (4) weeks. Most recent data may not be complete due to a lag in weekly reporting.

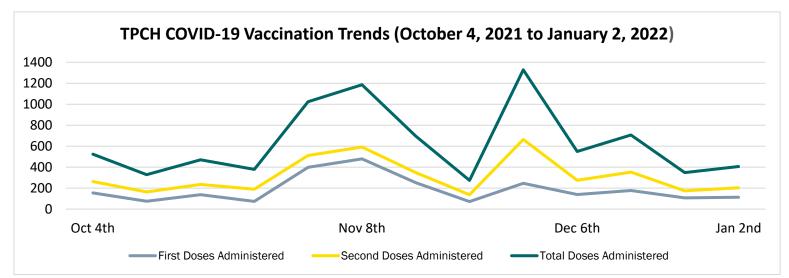


Figure 2. First dose, second dose, and total (first and second dose) COVID-19 vaccination trends over the preceding three-month period. Most recent data may not be complete due to a lag in reporting. Third dose data will be incorporated into future reports.

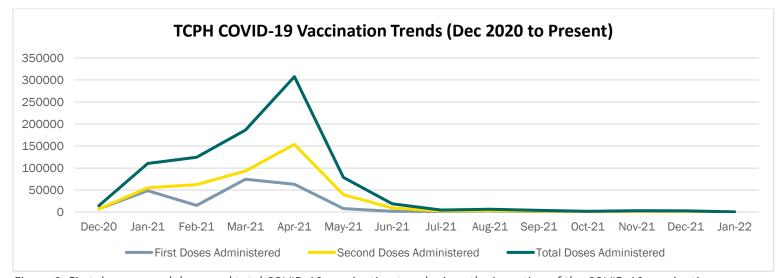


Figure 3. First dose, second dose, and total COVID-19 vaccination trends since the inception of the COVID-19 vaccination program.

Tarrant County Emergency Rental Assistance Program (ERAP)

Data as of 01/03/2022

PAYMENT STATUS						
STATUS	TOT	AL PAYMENTS				
Total Paid to Date	942	\$7,697,844				
Total Pending Court Approval (01/04/2022)*	47	\$276,515				
TOTAL HOUSEHOLDS RECEIVING ASSISTANCE	963	\$7,974,360				

*NOTE: Of the 47 households with payments pending court approval, 26 have previously received assistance and 21 are receiving assistance for the first time. Each households is reflected only once in the total.

PAYMENTS BY TYPE				
PAYMENT TYPE	TOTAL AMOUNT			
Rent	\$7,431,823.63			
Utilities	\$266,020.63			
TOTAL	\$7,697,844.26			

APPLICATION STATUS					
STATUS	TOTAL				
Approved/Paid Households	942				
Applications Under Review	367				
Ineligible Applications (see breakdown below)	853				

INELIGIBLE APPLICANTS					
REASON	TOTAL				
Denied Area	303				
Denied Income	76				
TRR Withdrawn	456				
Self-Withdrawn	18				
TOTAL	853				

Countywide ERA Assistance

Data from external entities (TRR, municipalities, etc.) may not be current due to holiday leaves of absence.

CEDVICE ADEA	Local Program		State TRR P	rogram	TOTAL	
SERVICE AREA	Expended	Households	Expended	Households	Expended	Households
Arlington	\$5,688,000	1,302	\$54,641,568	12,263	\$60,329,568	13,565
Fort Worth	\$19,226,458	1,426	\$87,796,045	19,725	\$107,022,503	21,151
Tarrant County	\$7,388,262	942	\$73,214,471	14,908	\$80,602,733	15,850
TOTAL	\$32,302,720	3670	\$215,652,084	46,896	\$247,954,804	50,566

COUNTY GRANTS UPDATE

The County has applied for and received several federal and state grants to assist in the response to and recovery from the COVID-19 pandemic and its negative effects. See **Appendix B** for a table detailing grant descriptions, respective department, and relevant accounting metrics. Additionally, **Appendix B** (cont.) includes a table detailing the notices of grant funding and applications. The table below provides a broad overview of the information included in the appendices.

CATEGORY	TOTAL	ENCUMBERED OR SPENT
Coronavirus Relief Fund (CRF)	\$219,052,584	\$219,052,584
American Rescue Plan Act (ARPA) – First Tranche	\$204,194,446	\$25,176,213
Funding Awarded from Agencies (Accepted in Court)	\$139,925,965	\$36,486,523
Grants Awarded (Not Yet Accepted in Court)	\$2,439,461	\$27,570,998
Applications Submitted (Not Yet Awarded)	\$7,400,000	-
TOTAL	\$573,012,456	\$308,286,317

INNOVATIVE EMERGENCY MANAGEMENT (IEM) UPDATE

Weekly update from IEM, the consultant conducting the COVID-19 Needs and Resources Assessment.

- Community Surveys Survey links have been distributed and surveys will remain open until 1/14/21
 - o Available in English, Spanish and Vietnamese
 - o Resident Survey
 - o Local Business Survey
 - Nonprofit Survey
- IEM will provide a Final Report by 1/31/21 and present findings to Court in early February

-- The rest of this page was intentionally left blank--

APPENDIX A

TCPH Pop-Up Vaccination Site Schedule (January 3rd to January 9th)							
Monday, Jan 3rd	Tuesday, Jan 4th	Wednesday, Jan 5th	Thursday, Jan 6th	Friday, Jan 7th	Saturday, Jan 8th	Sunday, Jan 9th	
Watauga Community Center 8AM to Noon	Hurst Fire Station	International Leadership of Texas NRH:	N/A	Sundance Square	Birdville ISD Community Health Fair	N/A	
La Gran Plaza 2PM to 6PM	10AM to 6PM	9AM to 1PM Arlington: 3PM to 5PM		11AM to 6PM	Noon to 2PM		

The above calendar details the date and time frames for several TCPH pop-up vaccination sites from Monday, January 3rd to Sunday, January 9th. Additional information on open COVID-19 vaccination sites and hours of operation can be found at TarrantCountyStrong.com. Private sites are not shown.

APPENDIX A (CONT.)

TCPH Vaccination Site Doses Administered (December 27, 2021 to January 3, 2022)

Site	Monday, Dec 27th	Tuesday, Dec 28th	Wednesday, Dec 29th	Thursday, Dec 30th	Friday, Dec 31st	Saturday, Jan 1st	Sunday, Jan 2nd	Total Per Day
TCPH Main	HOLIDAY	57	40	39	HOLIDAY	HOLIDAY	Closed	136
TCPH SW/Arlington	HOLIDAY	96	57	82	HOLIDAY	HOLIDAY	Closed	235
TCPH Northwest	HOLIDAY	14	35	16	HOLIDAY	HOLIDAY	Closed	65
TCPH Watauga	HOLIDAY	40	26	39	HOLIDAY	HOLIDAY	Closed	105
TCPH TB/Refugee	HOLIDAY	Closed	6	Closed	HOLIDAY	HOLIDAY	Closed	6
TCPH Bagsby-Williams	HOLIDAY	21	Closed	19	HOLIDAY	HOLIDAY	Closed	40
Sundance Square (Pop Up)	HOLIDAY	Closed	Closed	Closed	HOLIDAY	HOLIDAY	Closed	0
Hurst Fire Station (Pop Up)	HOLIDAY	95	Closed	Closed	HOLIDAY	HOLIDAY	Closed	95
Total Per Site	0	323	164	195	0	0	0	682

The above table provides detailed information regarding the number of COVID-19 vaccines administered at various partnership sites and pop-up sites over the preceding week.

APPENDIX B

Funding Awarded – Grant Awards Received from Agencies (Accepted in Court)								
Grant Description	County Dept	Awarded	Encumbered or Spent	Funds Received				
DHHS/HRSA-RW-AIDS Part A COVID-19 Response	Administrator-HIV	\$272,626	\$272,626	\$268,995				
DHHS/HRSA-RW-AIDS Part C COVID-19 Response	Administrator-HIV	\$137,744	\$124,399	\$106,704				
DHHS/HRSA-RW-AIDS Part D COVID-19 Response	Administrator-HIV	\$37,633	\$34,010	\$32,010				
DSHS – HOWPA**	Administrator-HIV	\$25,000	\$25,000	\$25,000				
DSHS WIC – COVID-19 Funding Allocation**	Public Health	\$43,084	\$42,714	\$42,714				
DSHS-CPS – COVID-19	Public Health	\$559,225	\$517,948	\$479,602				
DSHS-CPS – COVID-19	Public Health	\$3,013,997	\$2,615,508	\$1,879,949				
DSHS/IDCU - COVID-19	Public Health	\$6,254,460	\$2,213,545	\$1,063,991				
DSHS COVID-19 Vaccination Projects Round 3	Public Health	\$12,349,513	\$1,875,838	\$241,104				
UNTHSC – Knowledge-to-Action COVID-19	Public Health	\$44,000	\$38,484	\$38,484				
CDC National Initiative to Address COVID-19 Health Disparities	Public Health	\$27,241,785	\$7,230,943	\$394,204				
DSHS CDC Co-Ag: Public Health Workforce Funding	Public Health	\$1,500,000	-	-				
DSHS COVID-19 Vaccination Projects Round 4	Public Health	\$14,666,303	\$12,686	\$-				
CJD-BJA Coronavirus Emergency Supp Funding Program	Budget/Sheriff	\$4,166,506	\$4,166,506	\$4,166,506				
HUD CDBG – CARES	Community Dev.	\$6,430,388	\$704,677	\$112,407				
HUD Emergency Solutions Grant (ESG) – CARES	Community Dev.	\$3,578,786	\$2,858,635	\$1,125,785				
HUD HOPWA – CARES	Community Dev.	\$106,043	\$101,602	\$4,195				
TDHCA CDBG TERAP	Community Dev.	\$1,150,787	\$124,431	\$124,431				
TDHCA Emergency Solutions Grant (ESG) CARES	Community Dev.	\$2,000,000	-	-				
TREASURY – Emergency Rental Assistance 1*	Budget/Admin	\$24,281,300	\$8,847,537	\$24,281,300				
TREASURY – Emergency Rental Assistance 2*	Budget/Admin	\$26,407,662	\$49,873	\$10,563,065				
BJA Coronavirus Emergency Supp Funding Prgm	Budget/Sheriff	\$58,008	\$58,007	\$57,995				
HAVA 2020 CARES Act – (20% Match Required)*	Elections	\$1,764,171	\$1,764,171	\$1,764,171				
Center for Tech and Civic Life*	Elections	\$1,678,523	\$1,662,115	\$1,666,771				
HUD—CARES Act Funding for Section-8*	Housing	\$1,929,099	\$952,572	\$929,650				
HUD—CARES Act Funding for Mainstream Voucher Program*	Housing	\$229,322	\$192,695	\$117,063				
TOTAL		\$139,925,965	\$36,486,523	\$49,486,098				

^{*}Note: Grant funds were received in advance.

^{**}Note: Completed and all funds have been received.

APPENDIX B (cont.)

Grants Awarded Not Yet Accepted in Commissioners Court					
Grant Description	County Dept	Awarded	Encumbered or Spent	Funds Received	
FEMA – COVID 2020 (3/1/20 – 6/3/20)	Budget	\$2,439,461	\$2,439,461	\$2,439,461	
FEMA – COVID 2020 (9/15/20 – 12/31/20)	Budget	-	\$131,536	-	
FEMA – VACCINATION (2/9/21– 12/31/21)	Budget	-	\$25,000,000	-	
TOTAL FUNDS EXPECTED TO BE ACCEPTED		\$2,439,461	\$27,570,998	\$27,570,998	
Applications Submitted – Not Yet Awarded by Agency					
Grant Description	County Dept	Awarded	Encumbered or	Funds Received	
			Spent		
DSHS Advancing Health Literacy	Public Health	\$4,000,000	\$ -	\$ -	
DSHS Advancing Health Literacy NACCHO COVID-19 Prevention & Mitigation Strategies	Public Health Public Health	\$4,000,000 \$175,000		\$ -	
NACCHO COVID-19 Prevention & Mitigation			\$ -		
NACCHO COVID-19 Prevention & Mitigation Strategies NACCHO Building Local Operational Capacity for	Public Health	\$175,000	\$ -		
NACCHO COVID-19 Prevention & Mitigation Strategies NACCHO Building Local Operational Capacity for COVID-19	Public Health Public Health	\$175,000 \$100,000	\$ - \$ -	\$ -	